Career Center | NRPA Connect | Store | Blog | Market with NRPA | Field Guide









Search

What are you looking for'

Go

About | Membership | Grants & Partners | Advocacy | Professional Development | Research | Tools & Resources | In The News



SEPTEMBER 15-17 | LAS VEGAS, NEVADA

Education, Networking and Great Products

Join 7,000 other park and recreation professionals for inspirational education sessions, energetic networking activities and an inside look at amazing products.

IMPACTING COMMUNITIES THROUGH





Session 280 The Winning Playbook For Golf Courses

September 16, 2015





J.J. Keegan, Managing Principal

J. J. KEEGAN: MY PASSION

CREATE VALUE FOR GOLFERS ON A FOUNDATION THAT OPTIMIZES THE FINANCIAL PERFORMANCE OF A GOLF COURSE.





- ♦ Golf Strategist 11 years including 7 months as GM operating golf course for client.
 - Recent Client Engagements: Cities of Arlington, Litchfield, Louisville, Cog Hill Golf and Country Club, Kokanee Springs, MacDonald Island Park, Minneapolis Park Board, Play Golf Calgary, Rock Round, Talking Stick Resort
 - Webinar Series: 15 golf course management teams operating 51 golf courses through a strategic planning process including: Bloomington, Charlotte, Cedar Rapids, Columbus, Fort Worth, San Antonio, Virginia Beach, participated.
- ♦ CEO Fairway Systems: Golf Management Software − 16 years (450 golf courses, 7 countries)
- Memberships: NGF, GCSAA
- ♦ Speaker: NGCOA Canada, Golf Course Superintendents Association, NRPA, Golf Course Builders, PGA Sections
- ♦ Webinar Host: Clemson University, Keiser College, Holland College, Golf Academy, Professional Golfers Career College
- ♦ Golf Magazine Panelist: Visited 4,000+ golf courses in 46 of the 203 countries, played 1,600+ of the world's 34,011 courses
- ♦ Education: BBA TCU, MBA University of Michigan
- Licensing: CPA
- ♦ Author: 4700 copies sold, 16 countries, 15 Universities


"The Business of Golf: What Are You Thinking?" (A Basic Primer)


"The Business of Golf: Why? How? What?" (Seasoned Professionals)

The Business of Golf - Series









Our Goal Today Is to Help You Understand "The Business of Golf"

DID YOU KNOW



Here Is What We Are Going To Achieve Today:

Provide You the Winning Playbook for Golf Courses

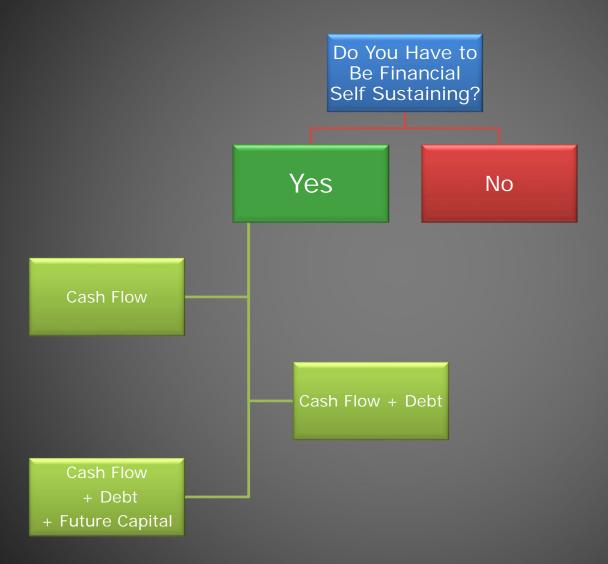
Golf Charting Confirming **Know Your** Assembling Executive Your Future Philosophy Personal the Right the Path to Management Success Strengths Team for 2016 System

Here Is What We Are Going To Achieve Today:

Provide You the Winning Playbook for Golf Courses

Golf Charting Confirming **Know Your** Assembling Executive Your Future Philosophy Personal the Right the Path to Management Strengths Team Success for 2016 System

The Path Has Many Forks



Fact 1

The basic business model for golf courses is flawed.

Only 80% can cover operational costs

Less than 50% can cover debt

Less than 20% can cover future capital



Video

Global golf supply



While golf is undoubtedly spreading around the globe, the worldwide supply remains highly concentrated among the top 20 golfing nations.

As of year-end 2014, 34,011 golf facilities have been identified in 206 countries. The vast majority (79%) of that supply is located in the top 10 golfing countries, including Australia, Canada, England, Japan and the United States.

Even as golf development gains momentum in previously underdeveloped regions such as Asia, Africa and the Caribbean, the bulk of the supply remains largely centralised. In fact, there are far more countries that have only one golf course compared to nations that have more than 100, and even fewer are home to 500 or more.

The majority of worldwide supply is located in the western hemisphere, though not by much. North and South America are home to 55% of the world supply (the US accounts for 45% of the world's facilities). Europe has the second largest supply with 22% of the world total, followed by Asia with 14% and Oceania with 6%.

Though worldwide golf supply contains a large proportion of private clubs, golf resorts and golf-centric real estate developments, the sport remains largely accessible. Of the 34,011 facilities, 71% are open to the public.

At the moment, golf's supply is clearly strongest in the most developed nations, but the sport is growing around the world. COUNTRIES WITH 500+ GOLF FACILITIES

COUNTRIES WITH 100+ GOLF FACILITIES

COUNTRIES WITH ONLY ONE GOLF FACILITY

TEN COUNTRIES ACCOUNT FOR 79% OF GOLF FACILITIES



We Create Walls to Protect our Vulnerability

Supply

Nationally - Supply Exceeds Demand. Competitive Forces control the prices

Weather

Rain, Snow, Sleet, Wind: Unpredictable Variability

Technology

Internet & Social Media of endless improvements and update mandates have changed in a marketplace of endless choices in an experience based economy

Time Crunched Culture

Lifestyle integration of home, work, commuting and a child centered focus on the wants, needs and desires have transferred to millennials seeking high intensity activities of short duration.

Expenses

Water, Electricity, Fertilizer, Labor, Benefits





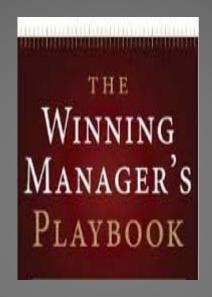
In the beginner's mind there are many possibilities, in the expert's mind there are few.

—Shunryu Suzuki

Here Is What We Are Going To Achieve Today:

Provide You the Winning Playbook for Golf Courses

Golf Charting **Know Your** Confirming Assembling Executive Your Future Philosophy Personal the Right the Path to Management Strengths Team Success for 2016 System



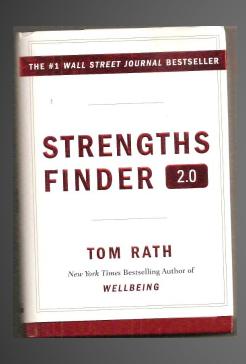




OURSELECTION CELEBRATION IS

: 250

33 Primary Strengths



LEARNER

ACHIEVER

FOCUS

STRATEGIC

ANALYTICAL

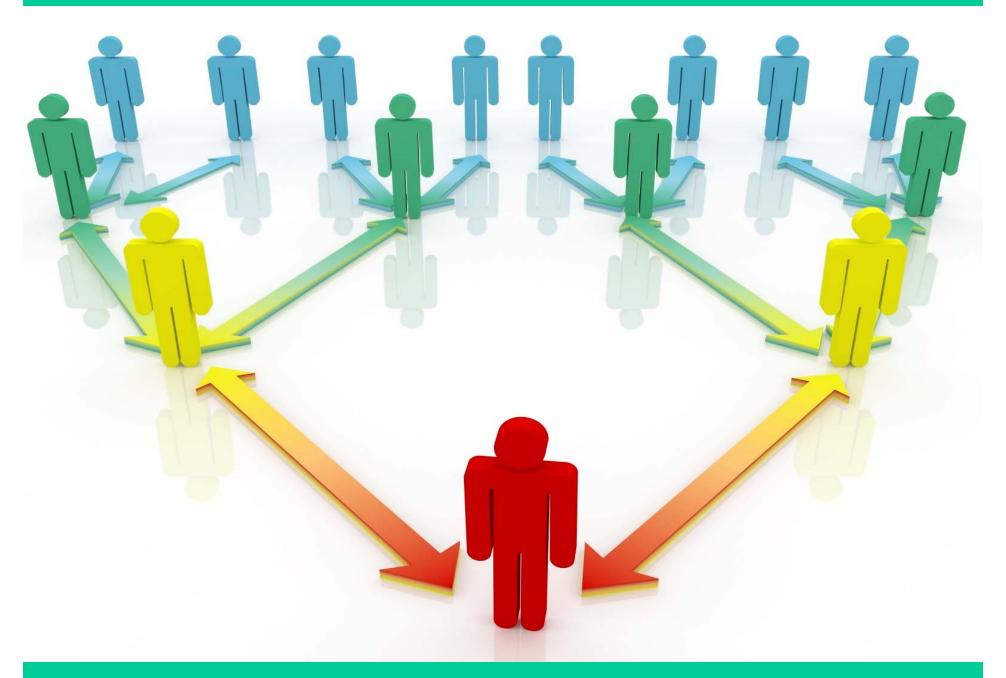
Here Is What We Are Going To Achieve Today:


Provide You the Winning Playbook for Golf Courses

Golf Charting Assembling Confirming **Know Your** Executive Your Future Philosophy Personal the Right the Path to Management Strengths Team Success for 2016 System

Fact 2

The business skills of the typical golf course employee are below average resulting from lack of training and a poor attitude because a proven system heretofore hasn't existed, thus, they are frustrated.





MAESTRO

Create

Astute Insights = Meaningful Value

SECONDARY FASCINATION ADVANTAGE ... HOVER OVER EACH ARCHETYPE TO LEARN HOW IT FASCINATES ...

	INNOVATION You change the game with creativity	PASSION You connect with emotion	POWER You lead with command	PRESTIGE You eam respect with higher standards	TRUST You build layalty with consistency	MYSTIQUE You communicate with substance	ALERT You prevent problems with care
INNOVATION You change the game with creativity	innovation + innovation THE ANARCHY	Innovation + Passion THE ROCKSTAR	Innovation + Power THE MAVERICK LEADER	Innovation + Prestige THE TRENDSETTER	Innovation + Trust THE ARTISAN	Innovation + Mystique THE PROVOCATEUR	Innovation + Alert THE QUICK-START
PASSION You connect with emotion	Passion + Innovation THE CATALYST	Passion + Passion THE DRAMA	Passion + Power THE PEOPLE'S CHAMPION	Passion + Prestige THE TALENT	Passion + Trust THE BELOVED	Passion + Mystique THE INTRIGUE	Passion + Alert THE ORCHESTRATOR
POWER You lead with command	Power + Innovation THE CHANGE AGENT	Power + Passion THE RINGLEADER	Power + Power THE AGGRESSOR	Power + Prestige THE MAESTRO	Power + Trust THE GUARDIAN	Power + Mystique THE MASTERMIND	Power + Alert THE DEFENDER
PRESTIGE You earn respect with higher standards	Prestige + Innovation THE AVANT-GARDE	Prestige + Passion THE CONNOISSEUR	Prestige + Power THE VICTOR	Prestige + Prestige THE IMPERIAL	Prestige + Trust THE BLUE CHIP	Prestige + Mystique THE ARCHITECT	Prestige + Alert THE SCHOLAR
TRUST You build loyalty with consistency	Trust + Innovation THE EVOLUTIONARY	Trust + Passion THE AUTHENTIC	Trust + Power THE GRAVITAS	Trust + Prestige THE DIPLOMAT	Trust + Trust THE OLD GUARD	Trust + Mystique THE ANCHOR	Trust + Alert THE GOOD CITIZEN
MYSTIQUE You communicate with substance	Mystique + Innovation THE SECRET WEAPON	Mystique + Passion THE SUBTLE TOUCH	Mystique + Power THE VEILED STRENGTH	Mystique + Prestige THE ROYAL GUARD	Mystique + Trust THE WISE OWL	Mystique + Mystique THE DEAD BOLT	Mystique + Alert THE ARCHER
ALERT You prevent problems with care	Alert + Innovation THE COMPOSER	Alert + Passion THE COORDINATOR	Alert + Power THE ACE	Alert + Prestige THE EDITOR-IN- CHIEF	Alert + Trust THE MEDIATOR	Alert + Mystique THE DETECTIVE	Alert + Alert THE CONTROL FREAK

*** HOVER OVER EACH ARCHETYPE TO LEARN HOW IT FASCINATES ***

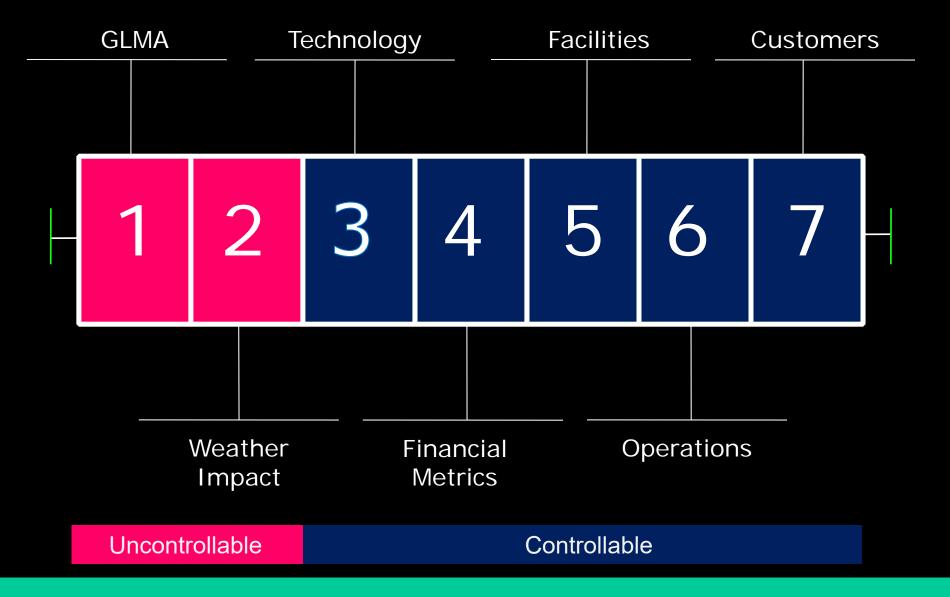


Here Is What We Are Going To Achieve Today:

Provide You the Winning Playbook for Golf Courses


Golf Charting Know Your Confirming Assembling Executive Your Future Philosophy Personal the Right the Path to Management Strengths Team Success for 2016 System

Golf Executive Management System



Name ^	Date modified	Туре	Size
A. Instructions for Operational Tools.docx	11/26/2014 1:13 PM	Microsoft Word D	16 KB
🔁 B. Pre Test Survey.pdf	7/20/2014 1:32 PM	Adobe Acrobat D	222 KB
🔁 C. National Strategic Planning Survey.pdf	1/7/2015 4:20 PM	Adobe Acrobat D	2,518 KB
🔁 D. Vision - Public.pdf	7/20/2014 1:51 PM	Adobe Acrobat D	221 KB
🔁 E. Vision - Private.pdf	7/20/2014 1:53 PM	Adobe Acrobat D	397 KB
🚮 Step 1 - Geographic Local Market Analysis 2015 v1.2.xlsm	4/10/2015 4:45 AM	Microsoft Excel M	3,570 KB
🚮 Step 2 - Weather Playable Days 2015 v1.2.xlsm	4/10/2015 4:45 AM	Microsoft Excel M	1,663 KB
Step 3 - Technology Integration Checkpoint 2015 v1.2.xlsm	4/10/2015 4:45 AM	Microsoft Excel M	1,729 KB
📑 🚰 Step 4 - Cash Flow Forecast -Five Year- Daily Fee and Municipal - 3 Course 20	15 v1.2.xlsm 4/10/2015 4:45 AM	Microsoft Excel M	1,812 KB
📑 🚮 Step 4 - Cash Flow Forecast -Five Year- Daily Fee and Municipal - 4 Course 20	15 v1.2.xlsm 4/10/2015 4:45 AM	Microsoft Excel M	1,842 KB
📑 🚰 Step 4 - Cash Flow Forecast -Five Year- Daily Fee and Municipal 2015 v1.2.xls:	n 4/10/2015 4:45 AM	Microsoft Excel M	3,051 KB
📑 Step 4 - Cash Flow Forecast-Five Year-Private Club and Resort 2015 v1.2.xlsm	4/10/2015 4:45 AM	Microsoft Excel M	2,851 KB
🚮 Step 4 - Green Fee Calculator - Complex - Quantitative 2015 v1.2.xlsm	4/10/2015 4:45 AM	Microsoft Excel M	2,849 KB
🚮 Step 4 - Green Fee Yield - Revenue Modeling Exercise 2015 v1.2.xlsm	4/10/2015 4:45 AM	Microsoft Excel M	1,721 KB
🚮 Step 4 - Punch Pass Subscription Fee Analysis 2015 v1.2.xlsm	4/10/2015 4:45 AM	Microsoft Excel M	1,715 KB
🚮 Step 4 - Season Pass - Fair Fee 2015 v1.2.xlsm	4/10/2015 4:45 AM	Microsoft Excel M	1,692 KB
🚮 Step 4 - Season Pass Sensitivity Analysis 2015 v1.2.xlsm	4/10/2015 4:45 AM	Microsoft Excel M	1,720 KB
🚮 Step 5 - Annual Golf Maintenance Labor Scheduler 2015 v1.2.xlsm	4/10/2015 4:45 AM	Microsoft Excel M	1,679 KB
🚮 Step 5 - Deferred Capital Expenditures Calculations 2015 v1.2.xlsm	4/10/2015 4:45 AM	Microsoft Excel M	1,691 KB
🚮 Step 5 - Equipment Template 2015 v1.2.xlsm	4/10/2015 4:45 AM	Microsoft Excel M	1,751 KB
🚮 Step 5 - Funds Basis Labor Analysis 2015 v1.2.xlsm	4/10/2015 4:45 AM	Microsoft Excel M	2,799 KB
🕼 Step 5 - Golf Course Maintenance Business Plan & Budget 2015 v1.2.xlsm	4/10/2015 4:45 AM	Microsoft Excel M	3,288 KB
🚮 Step 5 - Task Basis Labor Analysis 2015 v1.2.xlsm	4/10/2015 4:45 AM	Microsoft Excel M	1,976 KB
🚮 Step 5 - Weekly Golf Maintenance Labor Scheduler 2015 v1.2.xlsm	4/10/2015 4:45 AM	Microsoft Excel M	1,752 KB
🚮 Step 6 - Golf Course Checklist - Secret Shopper 2015 v1.2.xlsm	4/10/2015 4:45 AM	Microsoft Excel M	1,787 KB
🚮 Step 7 - Customer Value Experience 2015 v1.2.xlsm	4/10/2015 4:45 AM	Microsoft Excel M	1,751 KB

RICK LUCAS, PGA DIRECTOR OF PROFESSIONAL GOLF MANAGEMENT CLEMSON UNIVERSITY



Rick Lucas, Director of the PGM Program at Clemson University, received his Bachelor of Science Degree in Business Administration at Old Dominion University and his MBA at Virginia Commonwealth University.

Currently, he is working on his doctorate in Career and Technology Education. Mr. Lucas has over 20 years experience in the golf industry with extensive knowledge in management of golf programs and operations.

His positions in the golf industry have included: assistant professional, teaching coordinator, head golf professional, and general manager at both public and private facilities. Some career highlights include scoring in the top 5% in Business School I & II and winning the Philadelphia Assistant Association's Southern Championship.



Dissertation Title

 Empirical study of the effectiveness, reliability, relevancy, and development of a golf management system and tools designed to educate golf course managers towards completing strategic, tactical, and operational plans to improve the financial performance of golf facilities. **Heuristic** (/hjuˈrɪstik/; Greek: "Εὑρίσκω", "find" or "discover")

Refers to experience-based techniques for problem solving, learning, and discovery that find a solution which is not guaranteed to be optimal, but good enough for a given set of goals.

Where the exhaustive search is impractical, heuristic methods are used to speed up the process of finding a satisfactory solution via mental shortcuts to ease the cognitive load of making a decision.

Hypotheses to Support Study

Observation #1 - You are working too hard on the wrong things that make little difference.

Observation #2 - There must be key measurements that accurately forecast the potential of your facility.

Observation #3 – Weather reporting and forecasting is poor.

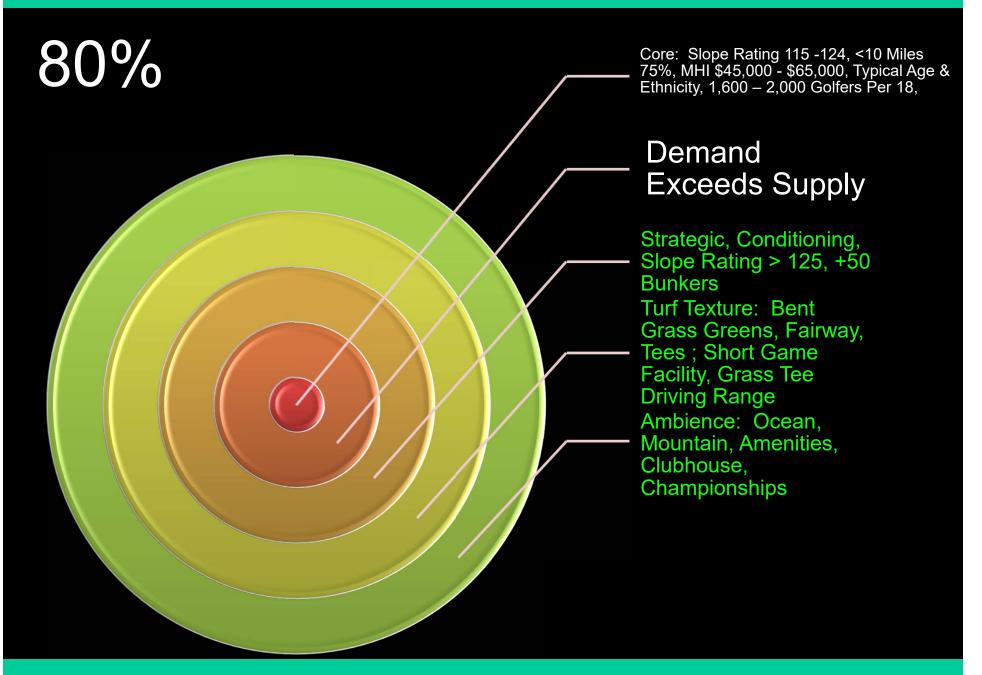
Observation #4 - The adoption of technology is template based with little understanding of its power.

Observation #5 – Benchmarking to meaningful competitive statistics is haphazard.

Observation #6 - Capital reserves are underfunded.

Observation #7 – Courses operate with "illusory superiority" thinking that their customers are loyal when they are not.

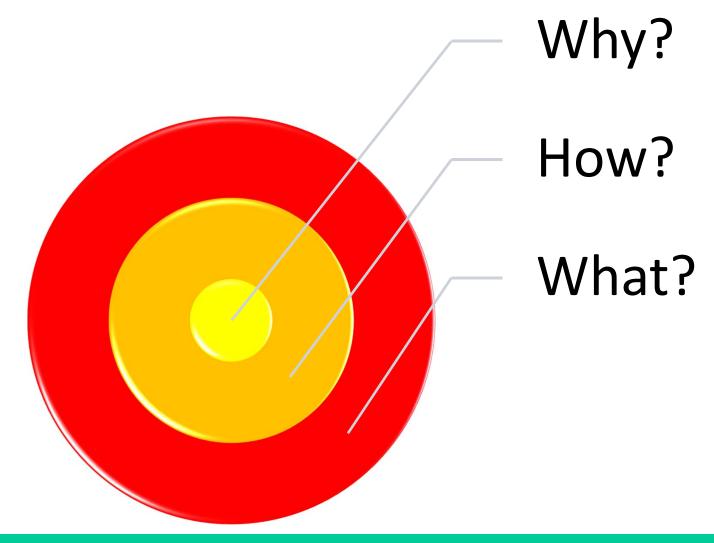
Observation #8 – Third parties are lowering rates and disintermediating customers.



DID YOU



The Golden Circle of Communication™ Simon Sinek





The "Golden Circle: WHY - HOW - WHAT."

Every single company and organization on the planet knows WHAT they do. They are easily able to describe their products and services.

Some companies are able to explain HOW they are different — their unique selling position.

Few companies are able to clearly articulate WHY.

He concluded that the most successful companies communicate from the inside out. All other companies communicate from the outside in.

People don't buy WHAT you do; they buy WHY you do it.

Walt Disney World

"Walt Disney World has four 18-hole golf courses and one 9-hole golf course on the property. Two great 18-hole architects, Joe Lee and Tom Fazio, will present you with various challenges in design and course strategy on championship caliber courses.

Combined with Disney's world-renowned level of service, you will have a great experience playing these courses, whether staying at a Walt Disney World resort on vacation or for a business trip in the area.

The three Joe Lee courses (the Magnolia, Palm and Lake Buena Vista) harken to the original days of Walt Disney World and more traditional Florida golf course design. Through 2012, the Palm and Magnolia courses hosted an annual PGA Tour professional event in the fall of each year, which had been a part of Disney World golf tradition since 1971.

The Tom Fazio designed Osprey Ridge course brings an updated approach to course design with interesting challenges and elevations in the midst of the more remote parts of the Walt Disney World property."

Walt Disney World

"Be thrilled by a magical journey through an enchanted forest crafted by the leading wizards of golf course sorcery, Tom Fazio and Joe Lee.

While you may be tricked often, Mickey and his friends will ensure that you are charmed and treated to a memorable experience at the Kingdom of entertainment—Disney World."

Municipal or Daily Fee Golf Course

"We are here to provide a cauldron to allow you to learn how good you are at golf and show you much you appreciate the traditions of the game."

This would be appropriate wording for a course with a slope rating greater than 140. The subtle message here is to bring your game, and that this is not the facility for rank amateurs who don't appreciate the challenges golf offers and the traditions so respected in golf that shape the culture of the game.

"Torrey Pines: "Welcome to the nation's foremost municipal golf course."

Situated atop cliffs towering above the Pacific Ocean in San Diego, California, golfers marvel at the views of the coastline, deep ravines, and classic championship golf holes.

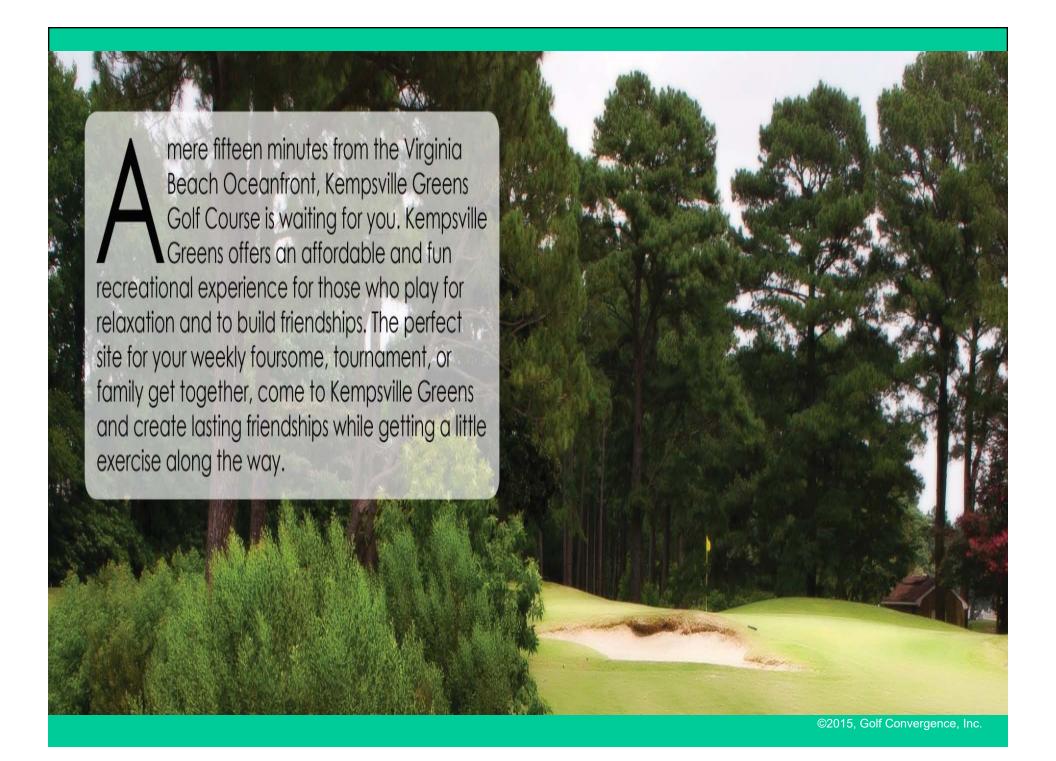
Torrey Pines is the beautiful site of one of the most memorable battles in golf's history—the 2008 U.S. Open. While taking in the views and gorgeous weather, discover our award-winning golf shop where you can take home some of the magic.

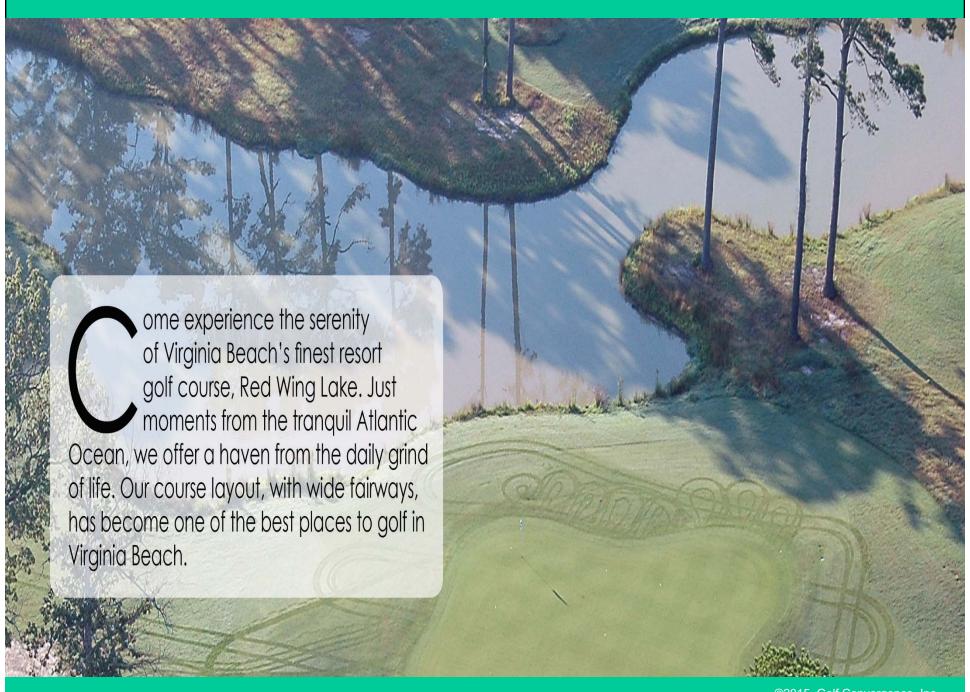
Live close by and want to improve your swing? Or perhaps you're visiting San Diego on your dream golf vacation. In either case, our popular player development programs will get you smiling, about your game in no time. To learn more, please follow the links below."

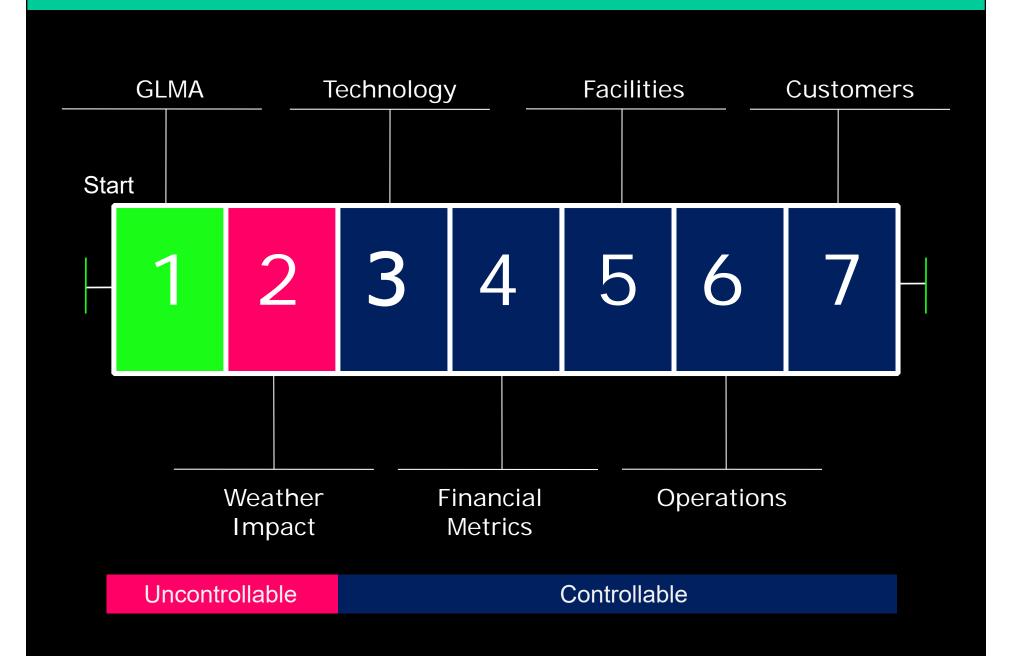
Municipal or Daily Fee Golf Course

"We deliver a convenient and affordable recreational experience for those who play just for fun."

The subtle message here is that frequent customers who act as though this is their private club should sense the equality in the message and perhaps play elsewhere if they don't want to encounter beginners. And conversely, beginners and many women might feel more welcome reading this "why."



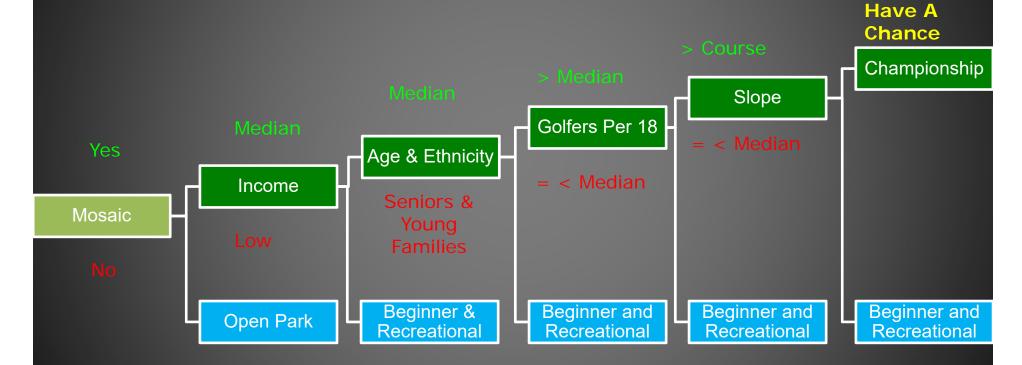




Six Numbers Define the Potential of Your Golf Facility

The Critical Path

The Barriers to A Fiscally Sustainable Championship Golf Course



Western Illinois, Fernie, Charlotte, Columbus

Bloomington, Crystal Mountain, Pine Meadow, San Antonio, Brooklyn Park, Oak Creek

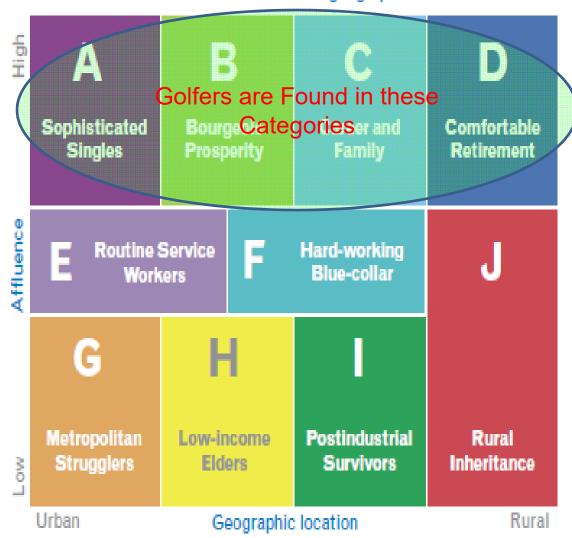
You Might

Mosaic Global

Mosaic USA is part of a global segmentation network that classifies more than 1 billion people worldwide. Organizations leverage the Mosaic Global network of more than 30 countries to unify consumer definitions around a common customer language.

Experian Marketing Services
enables marketers to tap into Mosaic
Global's 10 distinct groups, which
share common characteristics,
motivations and consumer
preferences. Using highly localized
statistics and the simple proposition
that the world's cities share common
patterns of residential segregation,
the 10 Mosaic Global groups are
consistent across countries.

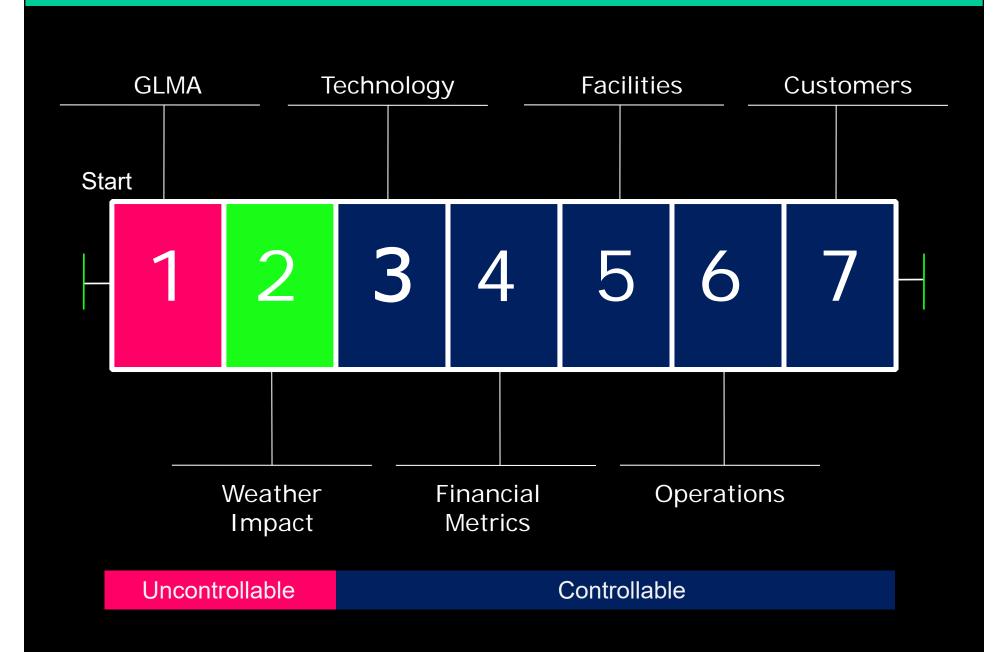
The Mosaic Global groups are mapped against two dimensions: affluence and geographic location.



	Crystal Don Mountain Vellmer,					Mussatto,	Pine Meadow,	Cedar Creek -	
	Resort, MI	FSU	Oak C	reek, Irvine	e, CA	Maccomb, II	Mundelein, IL	San Antonio	
	10 Miles	10 Miles	5 Miles	10 Miles	15 Miles	10 Miles	10 Miles	5 Miles	
Top 4 Rating	-17.00%	-7.90%	40.30%	16.20%	13.10%	-22.10%	37.60%	31.90%	
Sophisticated Singles	-2.90%	1.00%	12.90%	7.00%	5.10%	-2.60%	5.10%	3.20%	
Bourgeois Prosperity	-6.50%	-1.30%	13.50%	9.40%	7.30%	-10.60%	21.50%	12.80%	
Career and Family	-12.70%	-3.90%	19.80%	5.10%	5.70%	-9.50%	12.70%	21.30%	
Comfortable Retirement	5.10%	-3.70%	-5.90%	-5.30%	-5.00%	0.60%	-1.70%	5.40%	
Routine Service Workers	-14.90%	-6.50%	-6.00%	-2.90%	2.00%	-14.00%	0.10%	3.80%	
Hard Working Blue Collar	-3.80%	-5.40%	-10.40%	1.30%	0.60%	0.40%	-9.50%	-9.10%	
Metropolitan Strugglers	-16.20%	26.10%	-9.70%	-0.20%	-1.00%	19.60%	-13.50%	-9.50%	
Low Income Elders	-1.40%	-1.80%	0.20%	-0.30%	-0.60%	1.50%	-0.90%	-3.00%	
Post Industrial Survivors	17.50%	1.20%	-7.10%	-6.90%	-6.80%	3.60%	-6.50%	-6.70%	
Rural Inheritance	35.70%		-7.40%	-7.40%	-7.40%				

The Answers is in The Numbers

Management	Course Name	Miles	Mosaic	Income	Age	Hispanic	Black	Asian	Slope Rating	Golfers
Alamo Trail	Cedar Creek	5	31.90%	\$76,890	31.3	41.50%	6.50%	6.50%	132	2,298
Crystal Mountain Resort	Highlands	10	-17.00%	\$41,800	45.9	2.10%	0.50%	0.10%	128	379
Irvine Company	Oak Creek	5	40.30%	\$90,186	36	14.30%	1.90%	32.70%	133	3,848
llemsek Family	Pine Meadow	10	37.60%	\$87,833	40.1	13.70%	2.90%	9.20%	138	1,524
Western Illinois	Harry Mussatto	10	-22.10%	\$31,694	28.2	2.90%	6.20%	2.20%	133	742



Historical Weather Reporting & Leveraging Weather Forecasting is an Underutilized resource

Weather matters to ALL golf course operators

"How many days over the next 2 weeks will it rain?"

"When should I chose to run promotions?"

"How has weather impacted my sales in the past?"

"How many golf playable days will I have in the next 14 days?"

it's always on your mind!

"Will it be too hot for people to golf?"

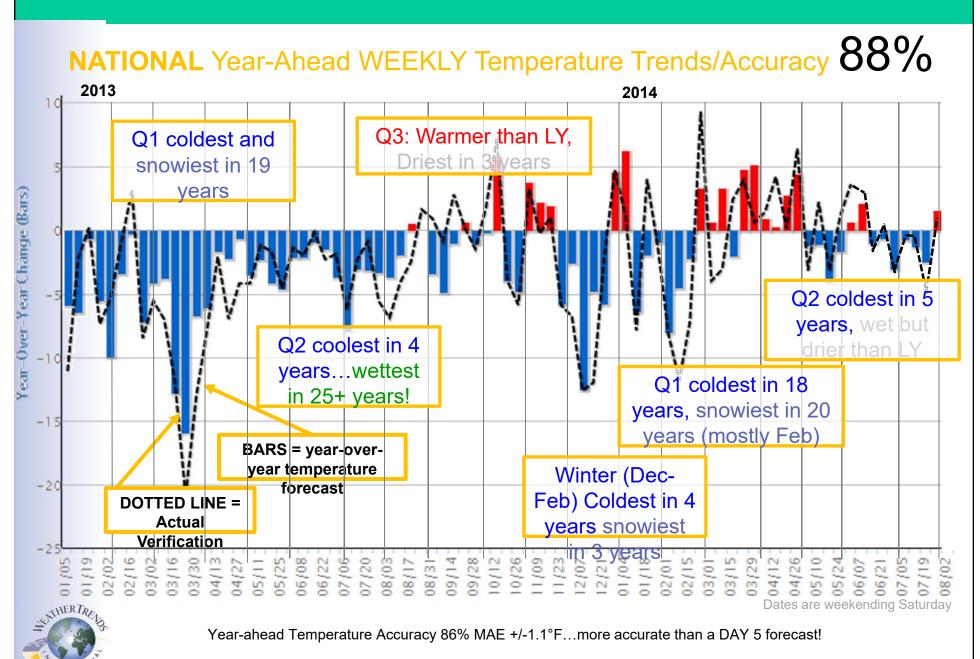
"How many employees will I need to schedule?"

"How will the weather impact my business this week?"

"Will mother nature take care of my course watering needs?"



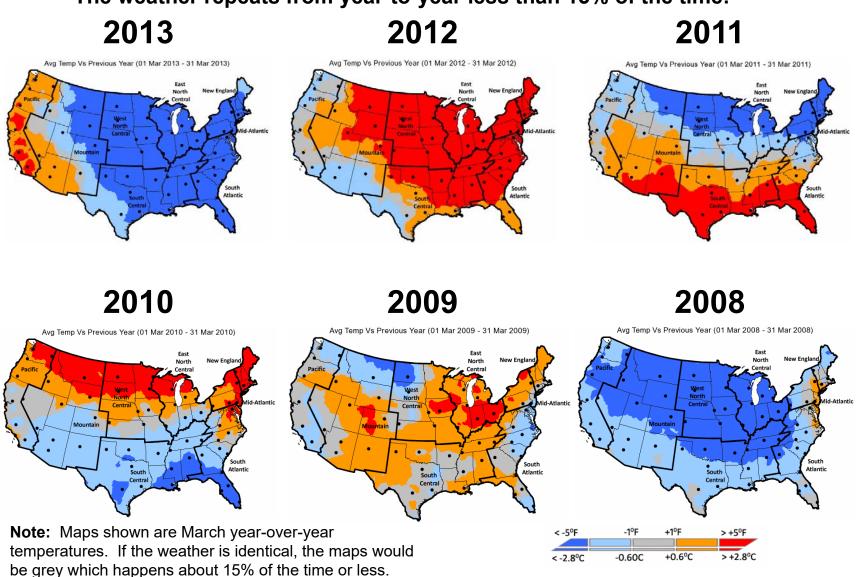
hot cold snow wet dry windy



Copyright © 2014 Weather Trends International

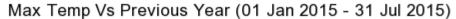
Volatile Weather = MAJOR BUSINESS RISK!

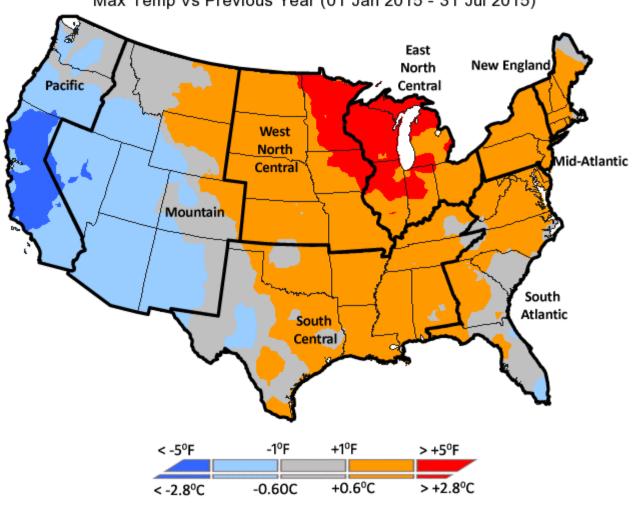
The weather repeats from year-to-year less than 15% of the time!



2015 Forecast

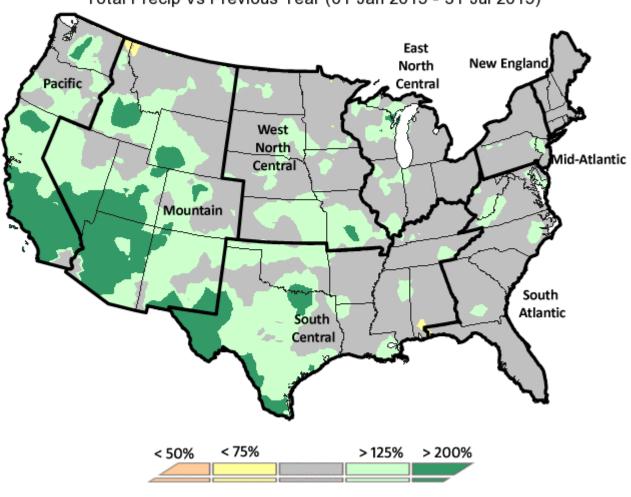
2015 Year-Ahead Forecast





2015 Year-Ahead Forecast

Total Precip Vs Previous Year (01 Jan 2015 - 31 Jul 2015)



Characteristics of Moderate to Strong El Nino

Sep- Nov El Nino Effects

- Cooler trends in the center of the nation are particularly evident in September and October, by November the N. Central States and Northeast begin to turn milder.
- Continues dry in the Northeast.
- Pacific Northwest is strongly warm and dry.
- Tropical development is suppressed but weaker storms can form close to the USA and bring heavy rain to lower Mississippi Valley region.
- Extended Summer season in Florida.



Characteristics of Moderate to Strong El Nino

DRY

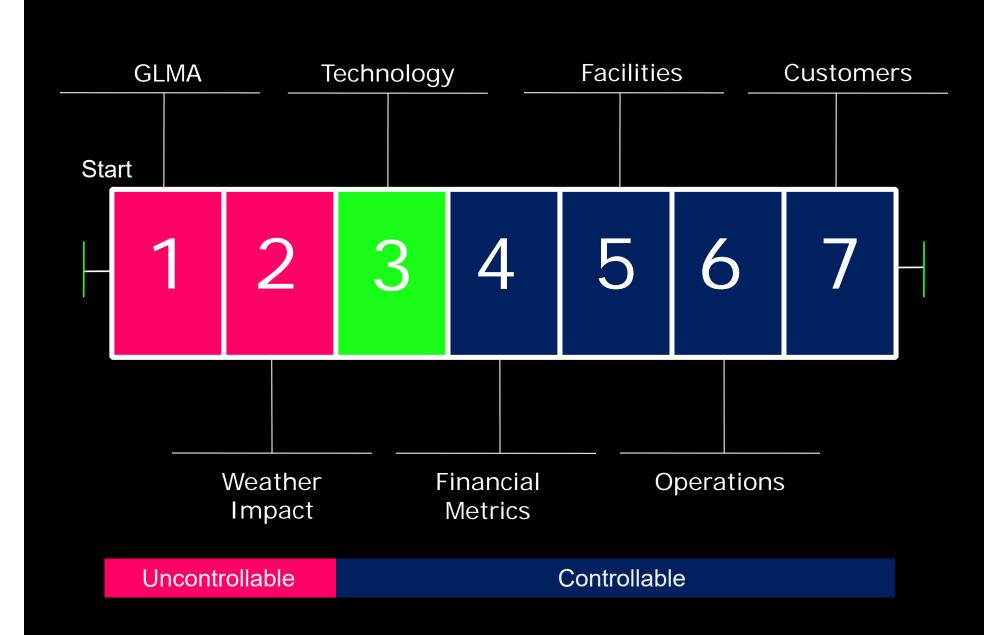
Dec-Feb El Nino Effects

- Cooler and wetter then normal conditions tend to dominate in the South. The opposite is true across the North.
- Cooler weather can spread into the Northeast if the El Nino weakens early enough in the winter.
- Pacific Northwest and Northern Rockies are strongly warm and dry.
- The stronger the El Nino the better the chances are for above normal rainfall in Gazaria.

Controllable

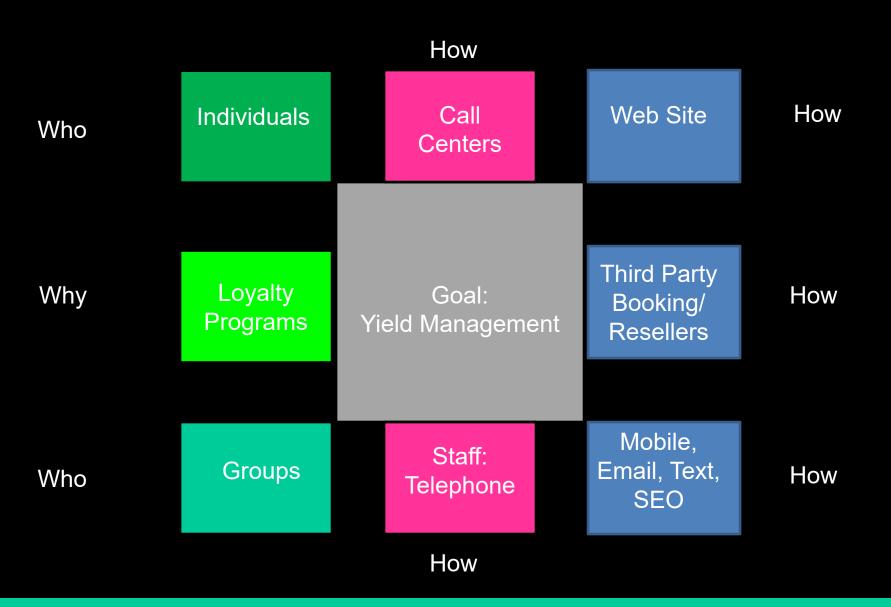
DID YOU KINOW

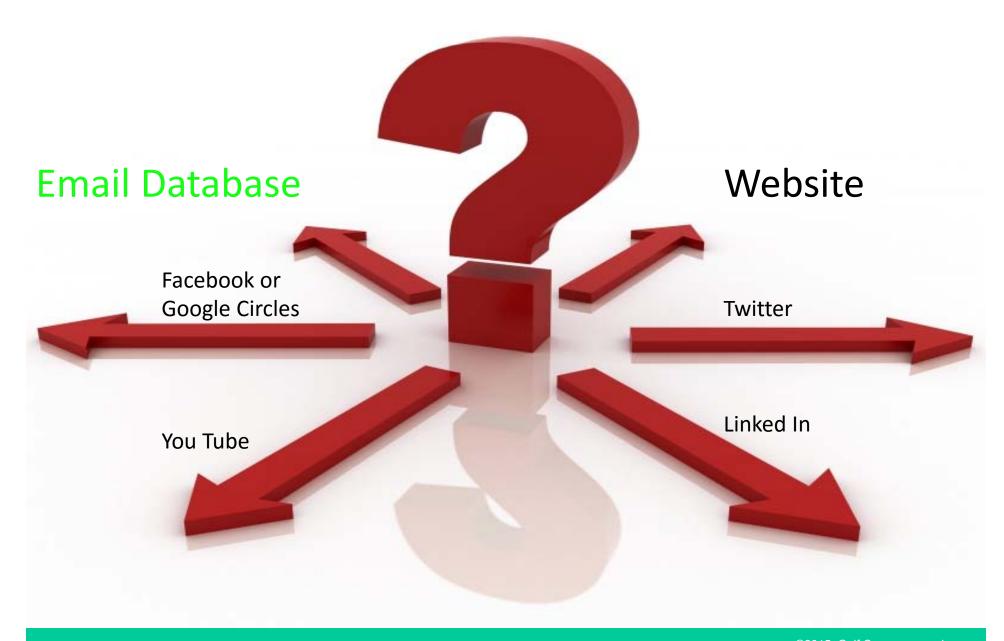




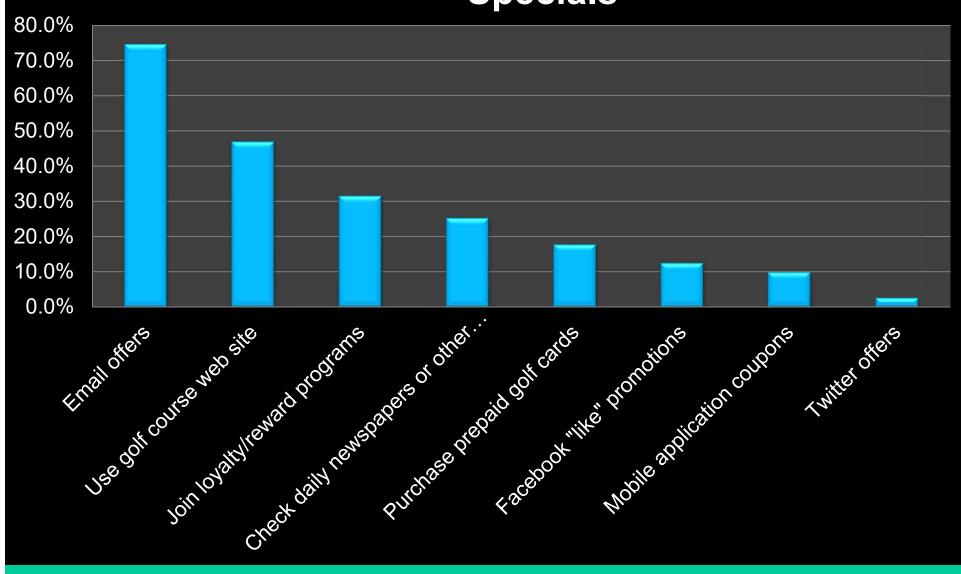
Technology is underutilized by nearly all golf courses. The web site design of 98% of all golf courses is poor; thus yield per round is not optimized.

Numerous Channels to Book Revenue

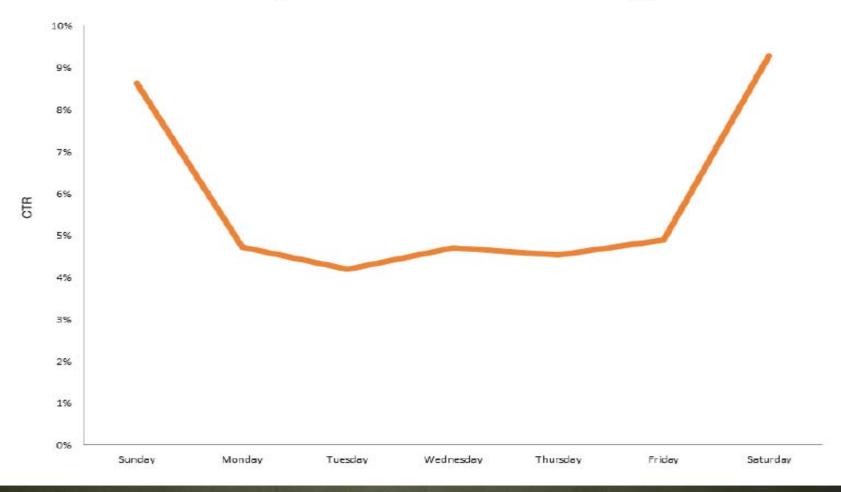




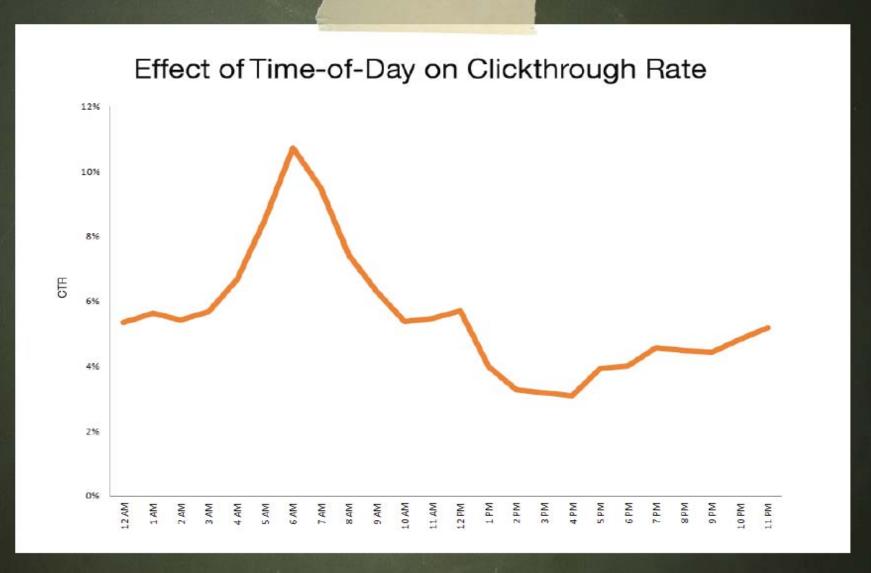
To Learn About the Course & Specials



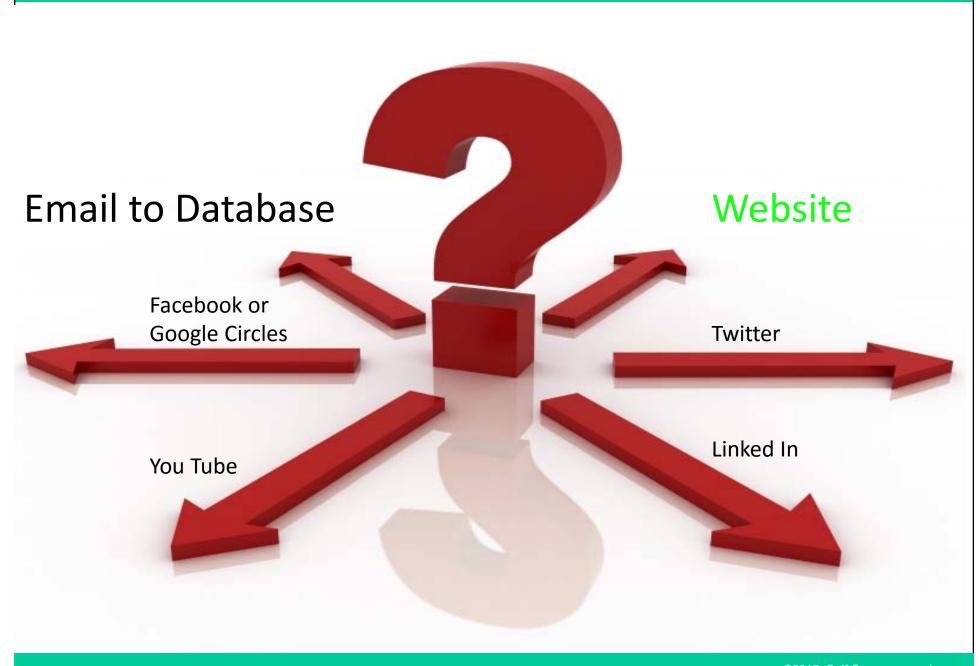




Source: Dan Zarrella, Social Media Scientist, Hubspot, "The Science of Email Marketing"



Source: Dan Zarrella, Social Media Scientist, Hubspot, "The Science of Email Marketing




Neshanic Valley Golf Course









News Releases



2301 South Branch Rd. SITE MAP Neshanic Station, NJ 08853 908 369-8200

- <u>AWARDS</u> <u>Aeration Schedule</u> <u>Pro-Celebrity Tournament Video</u> <u>Championship Course Schedules</u>
- Outing Schedule



On-Line Tee Time Reservation

Home Register Reserve Modify/Cancel

At the moment there are a few problems within the system. If you are unable to complete a reservation, or modify or cancel an existing reservation, please call the course of your choice and they will help you. Sorry for the inconvenience. READY TO BOOK YOUR TEE TIMES? FOLLOW THESE SIMPLE STEPS:

Step T Step 2 Step 3 Create an Account Book your Tee Times Manage your Tee Times Click on Register Click on Reserve Click on <u>Modify / Cancel</u> Fill out form Log In No-Show No-Call may be Submit form Book your tee times charged a fee Credit Card will be used to hold Reservations If you have purchased a subscription to the Tee Time Reservation Service, use your Do not follow this step if you After reserving a tee time you will member card# as your User purchased a subscription to the receive an email confirmation to be ID# and type "password" as Tee Time Reservation Service. Go kept for your records. the Password to initially sign directly to Step 2. in. Once in your record you may create a new password in Update Profile.

FORGOT YOUR PASSWORD? Click here!

Questions? Check out our FAO or call the Golf Operations Office at (908) 369-1458 X421.

Frequently Asked Questions:

How do I pay?

Fees will be charged upon check-in at the golf shop on the day of booking.

What is the course check-in policy?

Guests must check in at the golf shop 20 minutes prior to reserved start time. Failure to check in on time may result in the forfeiture of your position and your group's reserved tee time.

What if I need to cancel a tee time?

To review, modify or cancel your booked tee time, call or logon to your account at any time.

How far in advance can I reserve tee time?

If you purchased a subscription to the Tee Time Reservation Service, tee times may be reserved one week in advance. For 1-day in advance or same day reservations, you may call the golf shop.

What if I forget my Password?

If you forget your password, Click here!

Hertz.

Car Rental & Car Sales

United States (English) Change | Career | Customer Support | Hertz Gold Plus Rewards Login Not Yet a Member? Join Now

Hourly Car Rentals

Discounts & Coupons Reservations Book a Car View/Modify/Cancel a Reservation Pickup Location (City, State, Airport Code or US Zip Code) Help me find a location Return car to a different Hertz location Pickup Date & Time: ~ 10:00 AM Return Date & Time: 10:00 AM ~ Please Select an Age ② **~** Please Select an Age Rental Car Type: ② Show Me All Use my Hertz Gold Plus Rewards Points Enter a Discount or Promo Code ②

Book as a Member

Book as a Guest

Locations/Vehicle Guide Hertz Car Sales



on an Economy or Compact

Book Now



Hertz Gold Plus Rewards

AAA Members Save Now!

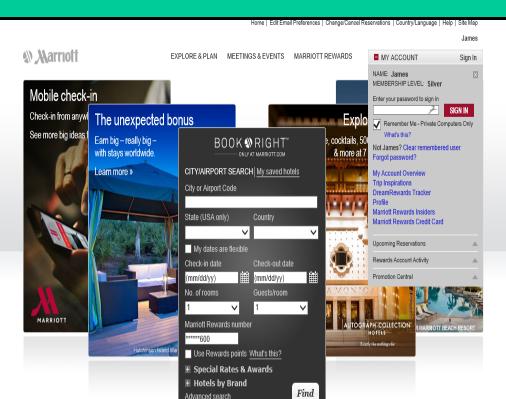


Skip The Lines With Hertz Gold™



Europe: Upgrade + Save up to \$55 >>>

1 2 3





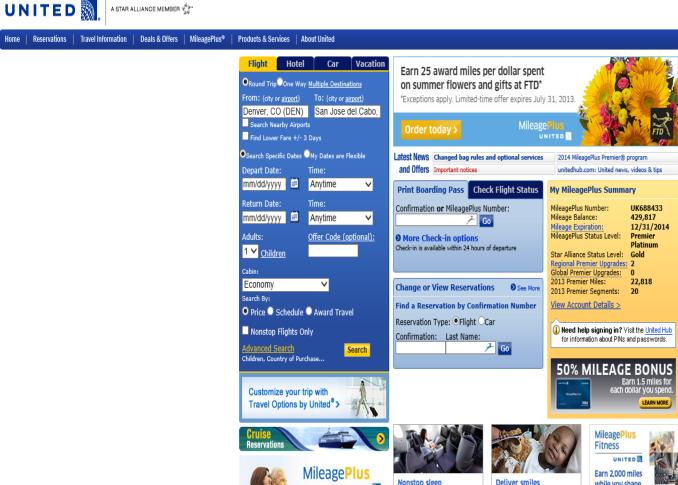


Advanced search



Explore Our Brands

ICONIC LUXURY	LUXURY	LIFESTYLE COLLECTIONS	SIGNATURE	MODERN ESSENTIALS	EXTENDED STAY	DESTINATION ENTERTAINMENT
BVLGARI"	JW MARRIOTT.	EDITION	MARRIOTT	COURTYARD*	Residence Inn'	A CAYLORD HOTELS'
THE RITZ-CARLTON®		AUTOGRAPH		SPRINGHILL SUITES	TownePlace suites:	**Xarriott VACATION CLUB.
THE RITZ-CARLTON DESTINATION CLUB®		RENAISSANCE"		FAIRFIELD	Marriott EXECUTIVE APARTMENTS"	













Ask Alex™ for help >





RESERVATIONS 888.427.6678

GOLF OFFERS COURSES STAY & PLAY PACKAGES PLAYER SERVICES ♪ on I off TEE TIME RESERVATIONS Course: Bali Hai Golf Club Time: 8:00 a.m. ▼ **EXPERIENCE GOLF** Players: 2 ▼ PLAY LAS VEGAS' MOST Reserve Tee Time Unique Golf Courses **CURRENT PROMOTIONS** PLAY DESERT PINES FOR ONLY Sunday - Thursday 🛕 Call 888-427-6678 to book

Las Vegas Golf Courses

Experience Golf. Looking for a memorable Las Vegas Golf Vacation? Look no further than the three Las Vegas Golf Courses owned and operated by Walters Golf - Bali Hai, Royal Links and Desert Pines.



Bali Hai Golf Club

7,002 yards of tropical paradise located right on the Las Vegas Strip. White Augusta sand bunkers, black volcanic rock outcroppings and blue lagoons transport golfers to the south pacific.

Rates starting from \$125

» Enter Paradise



Royal Links Golf Club

You know you've always wanted to experience those legendary courses of the British Open. This is your invitation to enjoy 18 of the best holes from 11 different Open rotation layouts all on one course. Whatever your skill level, if you golf you owe yourself this "taste" of the Open.

Rates starting from \$95

» Play The Soul of Scotland



Desert Pines Golf Club

Nestled in the historic part of Las Vegas, Desert Pines is truly your country club away from home" with country club-like amenities,

Las Vegas Golf Packages

Coming November 15th - Jan 30th? SAVE up to an Additional \$100

Dare to Compare - You Won't Find A Lower Golf Rates on Golf in Las Vegas Guaranteed!


Reasons to book your Las Vegas tee times online with Walters Golf...

No Booking or Cancellation Fees No Prepayment For Tee Times Lowest Rates, Guaranteed Access to the Best Tee Times Proud Member of the BBB

Comparable Courses

Direct Online Walters Golf





Calgary Golf Courses - The Links of GlenEagles - Public Golf Course

Best of Calgary's Golf Courses at Glen Eagles

Score Magazine Awards

#1 Courses You Can Play in Calgary - Score 2011 #7 Courses You Can Play in Alberta - Score 2011 Top 100 in Canada - Score 2008

On the edge of the Rockies and just a few minutes from the beautiful Calgary limits, The Links of GlenEagles invites golfers into a serenely beautiful course that is second to none for Calgary golf courses.

With the beautiful mountain scenery that can be easily seen from any of the 18 holes at The Links of GlenEagles, every fairway is a delight to play through. Aside from the breathtaking vistas that are around every corner, the design, architecture, and playability of our greens is challenging and exciting to compete on.

The Links of GlenEagles has become one of the best places to golf in Canada because of our commitment to the sport and those that are passionate about it. In our off-season, we take the time and resources

Book a Tee Time

Select Tee Time Range :

After: 7:00 AM V
Before: 2:00 PM V

Select Desired Date :

Thu, 06-27-2013

I agree to Terms of Service

Search Tee Times

Breaking News

We just read the latest review of www.calgarygolfblog.com. Chec

http://www.calgarygolfblog.com golf-course-review-the-links-of-



Join Our E-Club

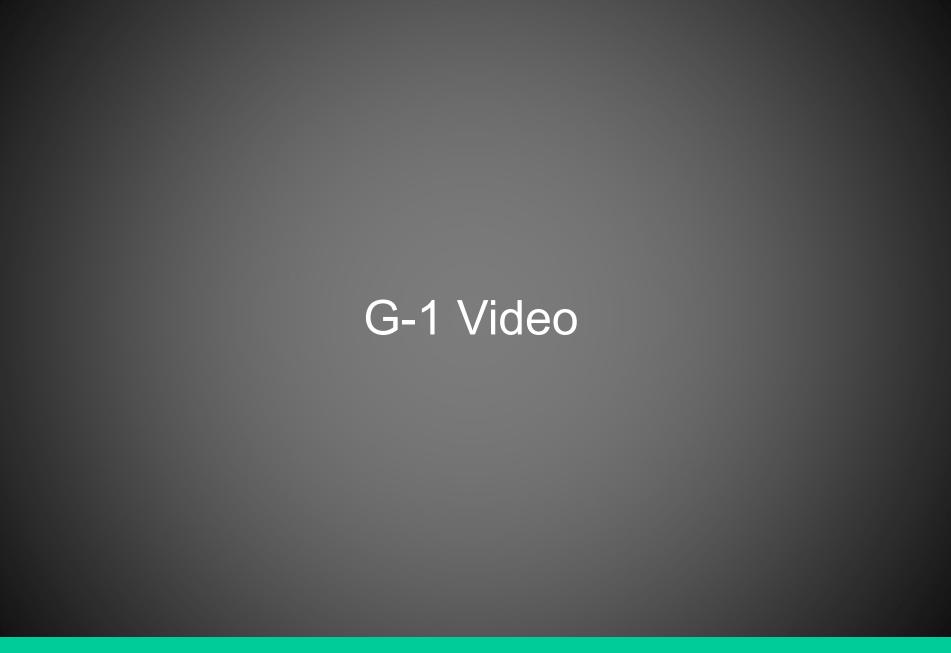
First Name:	
	7
Last Name:	
	7
Phone:	
	z

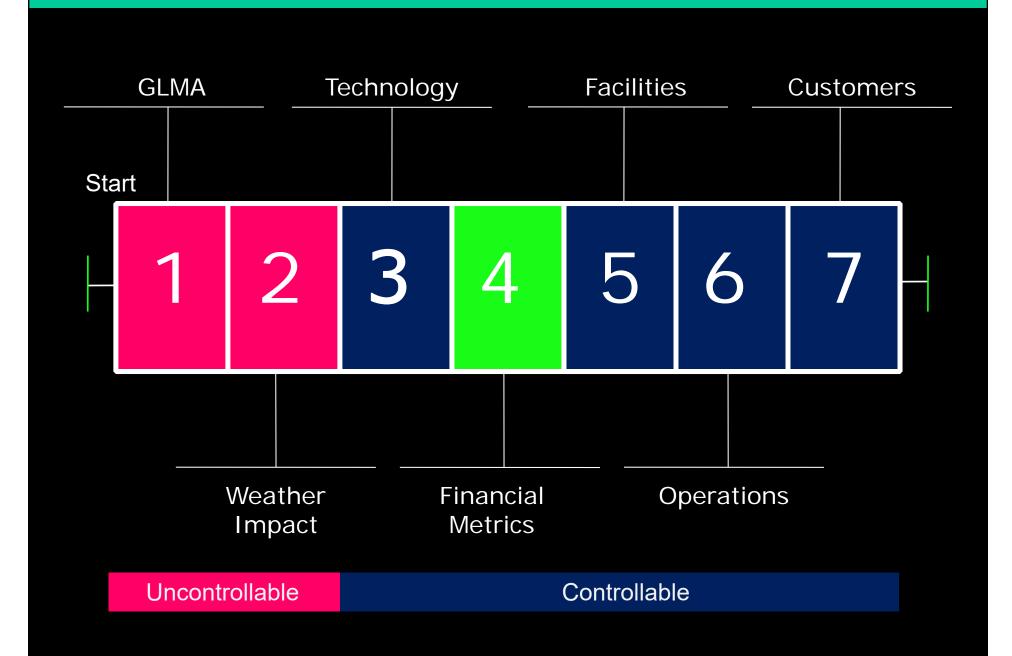
Email:

Cochrane Resident
Daily Text Specials
Flex Card Info
Junior Academy Info

Ladies Night Info

Sign Up





Financial benchmarks provide keen insights as to your facilities performance as there are only a few items that determine your net income



Revenue at a Golf Course

Step 1: Highest Post Green Fee Rate X Number of Rounds

Step 2: Multiply Step 1 Result by 60%

Example: \$45 * 30,000 rounds = \$1,350,000 * 60% = \$810,000

Represents revenue for green fees, season passes, carts

Green Fee Should Equal

Step 1: Multiply Median Household Income Within 10 Miles x .00084

Example: Average Median Household Income: \$53,214 * .00084 = \$45.05

Financial Performance Municipal Golf Courses vs. Daily Fee

	Platinum Top 10%	Gold Top 25%							
MUNICIPALITIES									
Rounds Played	50,000	40,000	30,000	22,865					
Full Time Employees	> 20	>11	> 6	> 5					
Total Revenues	\$1,860,000	\$1,450,000	\$822,000	512,500					
EBITDA	1,000,000	\$572,541	\$142,406	58,000					
	AL	L GOLF COURSES							
Rounds Played	40,000	30,400	22,000	15,000					
Full Time Employees	58	30	14	6					
Total Revenues	\$4,500,000	\$2,500,000	\$1,375,000	\$800,000					
EBITDA	\$1,295,777	\$613,419	\$205,435	\$73,000					

Source: PGA PerformanceTrak

©2015, Golf Convergence, Inc

PGA PERFORMANCETRAK

Executive Summary Report (Public & Resort Facilities)

Color Legend

Your Facility's Monthly Data

Your CGM Comparative Data

Period: 01/2012 - 01/2011 CGM: Florida: Southeast Rate Set: \$76 - \$125 Facility: Your Facility Name

Rounds Played Revenue January YTD YTD January 2012 2011 Change (%) 2012 2011 Change (%) 2012 2011 Change (%) 2012 2011 Change (%) Your Facility 15,718 16,214 496 (-3%) 15,718 16,214 -496 (-3%) \$718,902 \$715,409 \$3,493 (0%) \$718,902 \$715,409 \$3,493 (0%) Your Facility 15,241 16,455 15,241 16,455 1,214 (8%) 1,214(8%) Avg. \$713,764 \$681,345 \$32,419 (5%) \$713,764 \$681,345 Your CGM Your CGM Rank 10 of 18 7 of 16 10 of 18 7 of 16 Rank 7 of 18 9 of 16 7 of 18 9 of 16 20,000 1,000,000 800,000 15,000 600,000 10,000 400,000 5,000 200,000 01/11 02/11 03/11 04/11 05/11 06/11 07/11 08/11 09/11 10/11 11/11 12/11 01/12 01/11 02/11 03/11 04/11 05/11 06/11 07/11 08/11 09/11 10/11 11/11 12/11 01/12 RevPur (Revenue per Utilized Rounds) RevPATT (Revenue per Available Tee Time) YTD YTD January January 2012 2011 2012 2011 2012 2012 2011 Change (%) Change (%) 2011 Change (%) Change (%) \$44.12 \$44.12 **Your Facility** \$45.74 \$ 1.62 (4%) \$45.74 \$ 1.61 (4%) Your Facility \$34.79 \$34.62 >\$ 0.17 (0%) \$34.79 \$34.62 \$ 0.17 (0%) \$46.44 \$52.97 \$-6.53 (-12%) \$46.44 \$52.97 \$-6.54(-12%) Avg. \$30.40 \$29.19 \$ 1.21 (4%) \$30.40 \$29.79 \$ 0.61(2%) Your CGM Your CGM Rank 6 of 18 5 of 16 6 of 18 5 of 16 Rank 5 of 18 5 of 16 5 of 18 5 of 16 50 40 40 30 30 20 20

Notes:

10

01/11 02/11 03/11 04/11 05/11 06/11 07/11 08/11 09/11 10/11 11/11 12/11 01/12



10

01/11 02/11 03/11 04/11 05/11 06/11 07/11 08/11 09/11 10/11 11/11 12/11 01/12

^{1.} YTD figures include results only for those facilities that have reported for all periods.

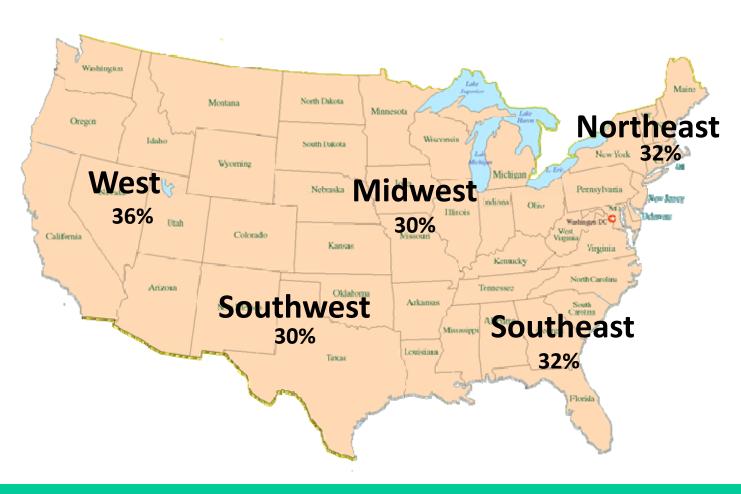
NATIONAL GOLF ROUNDS PLAYED REPORT U.S. TOTAL MAY '15 YTD '15 +0.5% +1.6% Mountain **ROUNDS -7.3%** West North Central East North Central TEMP -2.2° **ROUNDS -7.8%** ROUNDS +4.9% PRECIP +118% TEMP -1.6° TEMP +1.9° New England PRECIP +91% Pacific PRECIP +16% ROUNDS +10.8% ROUNDS +1.2% TEMP +4.3° TEMP -1.6° MT ND PRECIP -38% PRECIP -37% MN OR SD ID WY Mid Atlantic IA NE ROUNDS +12.6% TEMP +4.4° UT PRECIP -46% CO KS MO ΑZ NC South Atlantic NM OK AR ROUNDS +3.3% SC TEMP +1.5° PRECIP -39% MS TX LEGEND: Outline colors represent regions. Round percentages compare May 2015 to May 2014. 1º WARMER Temp YOY = 0.76% Increase in Rounds Played* 1º RAIN increase YOY = 2.2% Decrease in Rounds Played* *Based on WTI's historical analysis of weather conditions for all US markets. Results may vary by region This report represents 3615 reporting courses. South Central ROUNDS -12.6% TEMP +0.6° PRECIP +72% 2.0% and higher between -1.9% and + 1.9% WEATHER TRENDS INTERNATIONAL

PGA PerformanceTrak in cooperation with NGCOA, the joint financial benchmarking initiative of the PGA of America and the National Golf Course Owners Association, supports the National Rounds Played Report by supplying data included in this report.



PARTICIPATION · KNOWLEDGE · SUCCESS

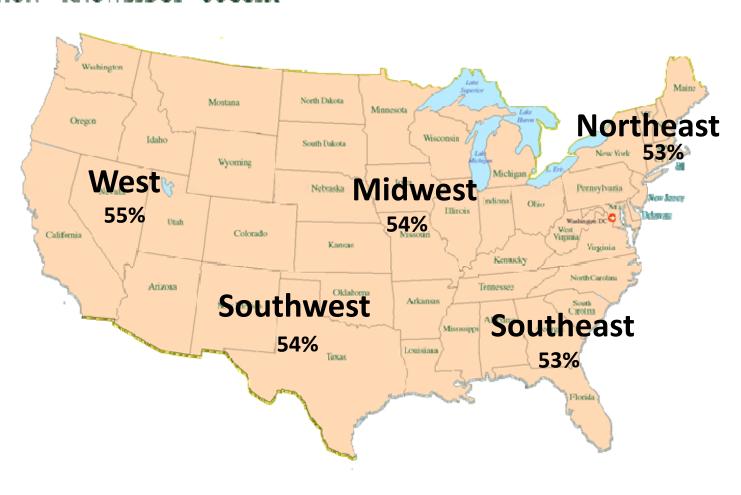
Course Maintenance as a Percentage of Available Cash National 31%

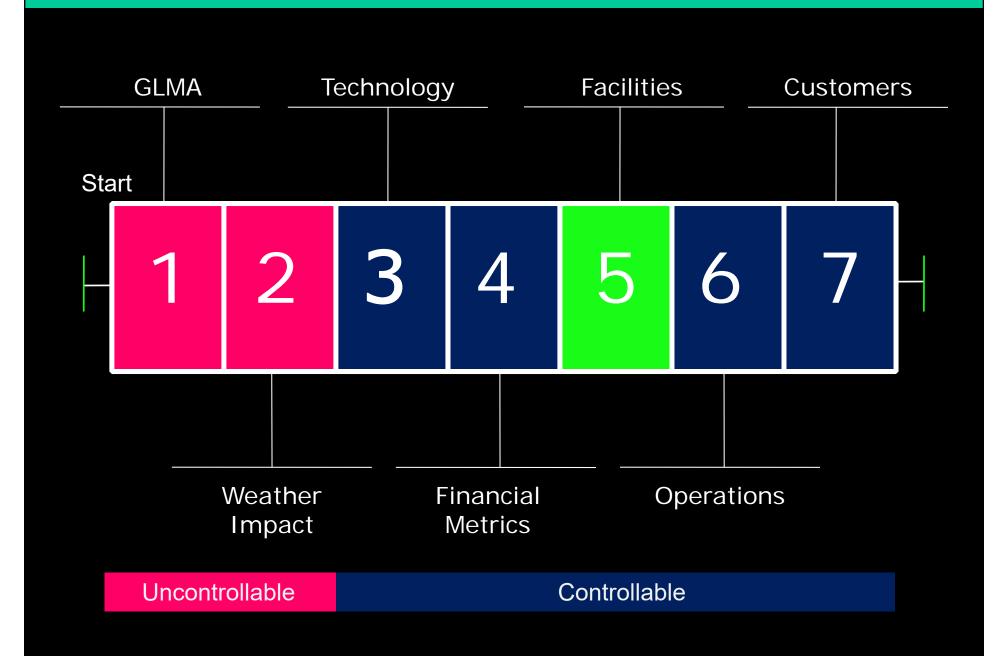




Payroll as a Percentage of Operating Revenue National 54%

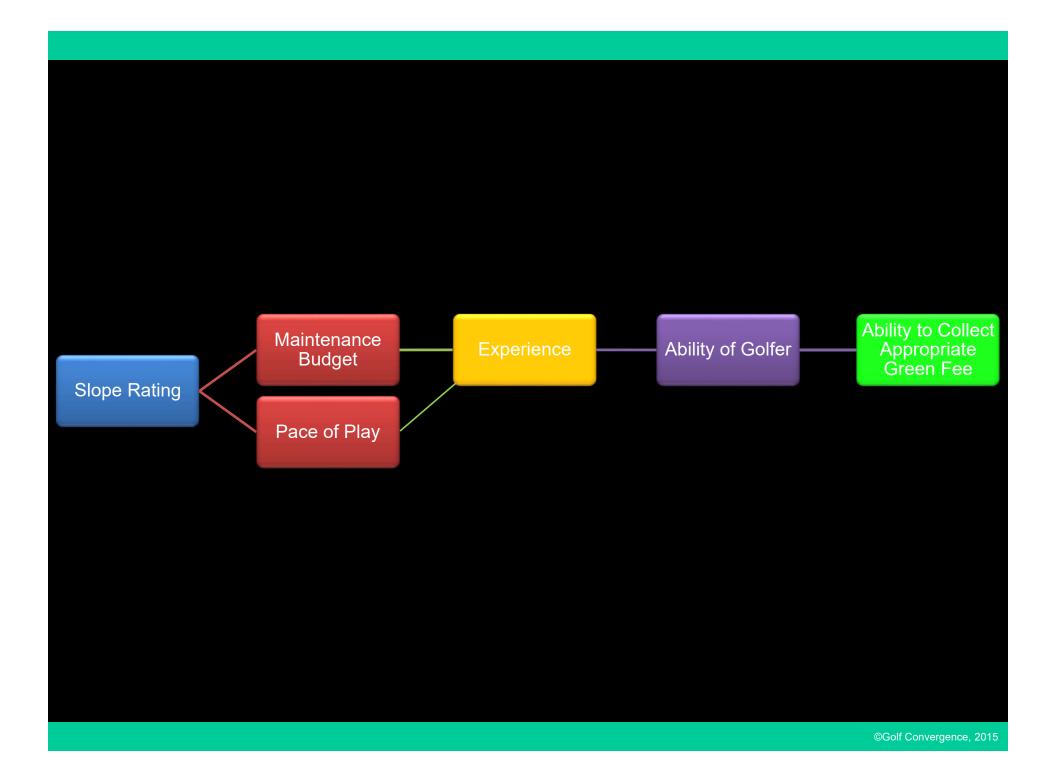
Participation · Knowledge · Success





5

The golf course is a living organism that requires constant capital reinvestment to maintain the customer value proposition to avoid the death spiral of a declining experience.



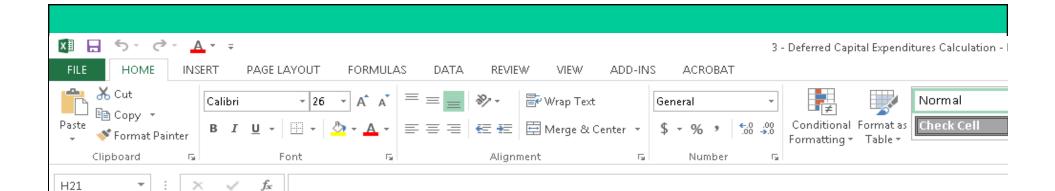


Maintenance Budget Determines Green Fee

Step 1: Maintenance Budget * .0001

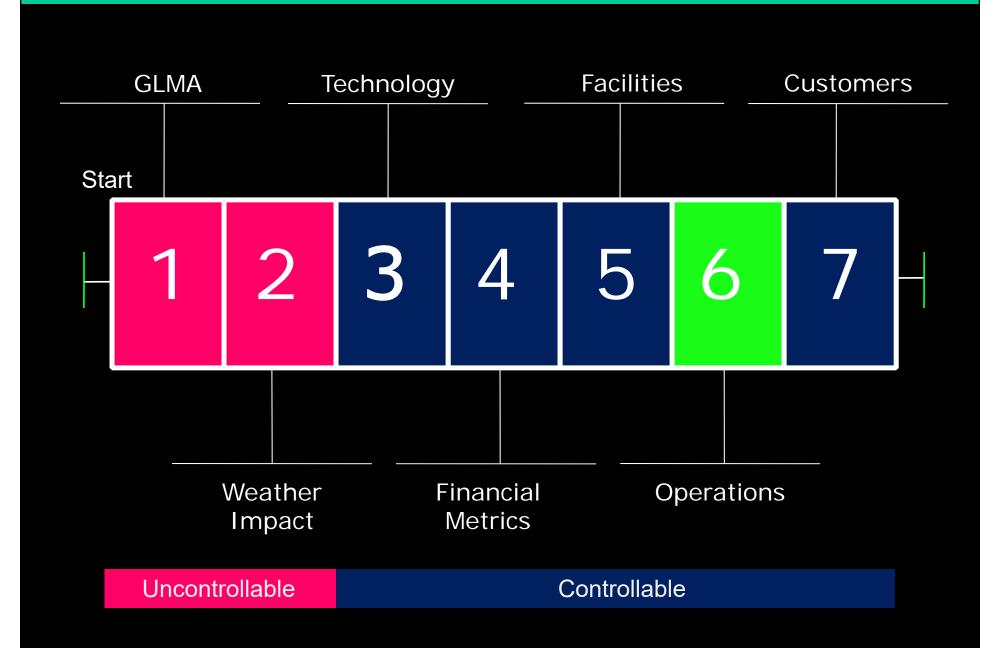
Example: Average Municipal Budget \$450,000

\$450,000 * .0001 = \$45 (Average Municipal Green Fee)



А	Calf Causas - Estimate	d Deferred Control Control		Ε	,	G		_
	Golf Course - Estimate:	d Deferred Capital Expenditu	ires: Conservativ	е Арргоаст	Based on Maximum Life	Input Field	Automatic Calculation	
	Component		Years Minimum	Years Maximum	Estimated Cost to Replace	Years Since Asset Replaced		Annual Capita Reserve
	Greens	Sand based root-zone	15	30	\$ 1,250,000	25	\$ 1,041,667	\$ 41,66
	Sand Bunkers	Total Bunkers	10	15	\$ 975,000	15	\$ 975,000	\$ 65,000
	Irrigation System							
		Controls and Satellites	15	20	\$ 175,000	3	\$ 26,250	\$ 8,750
		Pipe and Wire	15	25	\$ 500,000	27	\$ 500,000	\$ 20,000
		Pumping Systems	15	25	\$ 425,000	27	\$ 425,000	\$ 17,000
		Sprinklers	10	15	\$ 150,000	27	\$ 150,000	\$ 10,000
	Tees	Re-Turf	15	20	\$ 225,000	27	\$ 225,000	\$ 11,250
	Drainage		20	30	\$ 870,000	27	\$ 783,000	\$ 29,000
	Water Features	Front Nine Liners (estimate)	25	35	\$ 65,000	8	\$ 14,857	\$ 1,857
		Back Nine Liners (estimate)	25	35	\$ 80,000	3	\$ 6,857	\$ 2,286
	Cart Paths	Asphalt (6-8 feet wide)	15	25	\$ 625,000	25	\$ 625,000	\$ 25,000
	Fairways	Re-Turf as needed	15	30	1,500,000		\$ -	\$ 50,000
	Total Deferred Capital				6,840,000		4,772,631	281,81
		Instructions: To complete schedule, merely enter in column "F" the number of years since the golf course component has been replaced.						

Colf Conver	В	С	D	E	F	G	н
Golf Conver	Gence strategists - ensuring ye	our vision becomes r	eality				
eason Length –Weeks/Mon	ıt	34 8					To complete:
as k		Daily	Monthly	Yearly	Hours Per Task	Total Hours	
Administration	Record Keeping	7	,		1	238.00	B1
Bunkers	Rake	7	,		20	4,760.00	CI CI
Cart Paths	Cart Paths	7	,		20	4,760.00	C3-F45
Clubhouse	Clubhous e Grounds	7	,		5	1,190.00	
Coursie	Ck. Irrigation	-	;		10	1,700.00	Note that by entering the data as specified, the worksheet should
Course	Irrigation Repairs	3	:		16	1,632.00	should automatically calculate the annual labor hours invested
Coursie	Trimming	-	;		16	2,720.00	
Course	Overs eed/Topdress Areas	3			5	510.00	Row 1 Completed as Example: Course is maintained 32 weeks
Course	Fungicides		8		5	320.00	for 8 months in which record keeping occurs daily for 1 hour pe
Course	Herbicides		8		8	512.00	Please change to fit your circumstances and then enter rest of
Course	Ins ecticides		6		8	384.00	While it may seems tedious and not a valuable exercise, the en
Cutting	Greens					0.00	result is priceless. It helps you ascertain the proper staffing lev
Cutting	30" Collar					0.00	and gives you an appreciation for all the tasks accomplished b
Cutting	Tees	-	;		8	1,360.00	
Cutting	Fairways		2		8	128.00	Note that "daily, monthly, and yearly" represented the frequency
Cutting	First Cut			1	. 32	32.00	on which a task is performed. For example, if you verticut gree
utting	Roughs	7	7		8	1,904.00	twice per month, you would enter (in this example), 8 months tir
utting	Native Areas	7	7		4	952.00	2 for a total of 16 occurrences of that task.
Cutting	Aprons	7	7		4	952.00	
Cutting	Driving Range		5		8	320.00	
Cutting	Verticut Greens Bi-Weekly					0.00	
quipment	Cleaning			2	200	400.00	
quipment	Maintenance			2	150	300.00	
ireens	Pins			1	225	225.00	
ireens	Ball Marks					0.00	
reens	Tapdress Green2X Month		2		6	96.00	
ireens	Rolling Greens					0.00	
ireens	Brus hing Greens					0.00	
// Maintenance	Sail Testing					0.00	
// Maintenance	Aerification					0.00	
// Maintenance	Fertilization					0.00	
'ands	Pands					0.00	
hap	Cleaning					0.00	
hap	Maintenance					0.00	
hap	Gardens					0.00	
as k		Daily	Monthly	Annually		Total Hours	
ees	3X Markers					0.00	
ees	Overs eed Tees					0.00	
ees	Tapdress Tees					0.00	
raining	Training					0.00	
rees	Trees/Ornamental					0.00	
otal Man Hours Required	· ·				1	25,395.00	



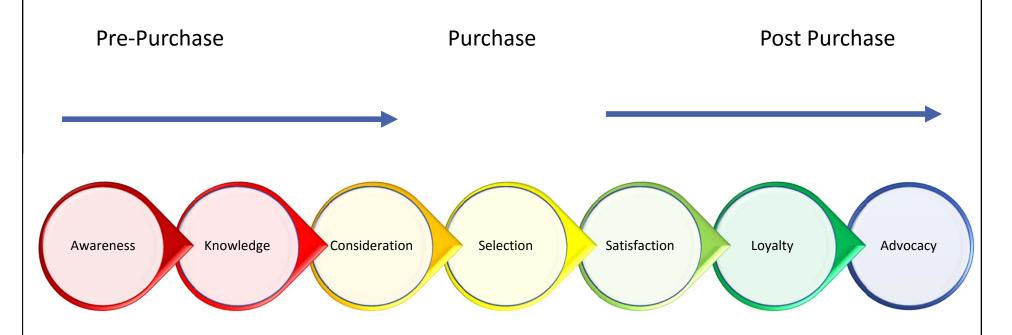
6

The brand is defined by the experience along the 13 customer touch points in the "assembly line of golf"

The Assembly Line of Golf

Touch Point	Municipal	Daily Fee	Military	Resort	Private Club
Reservations					
Club Entrance					
Bag Drop					
Locker Room					
Pro Shop					
Cart					
Range					
Starter					
Course					
Beverage Cart Attendant					
Half Way House					
Cart Return					
Locker Room					
Bar/Restaurant					
Likely # of Points of Contact	9	11	9	12	14

Creating a Sustaining Brand



Drivers The Influence Customer Loyalty

- ✓ Word of Mouth
- Email Communication
- ✓ Corporate Web Site
- ✓ Social Media

- ✓ Condition
- ✓ Course Layout
- ✓ Price
- ✓ Brand Image

- ✓ Customer Experience
- ✓ Compliant Resolution
- ✓ Customer Surveys
- ✓ Staff Interaction



Registration

Secret Shopper


strategists - ensuring your vision becomes reality

	54%	YOUR GOLF COURSE SCORE, AS A PERCENTAGE.		
ASSEMBLY LINE	Description	Weight	Raw Score	Weighted Score
1	Reservations	2%	100	2.00
2	Club Entrance	3%	75	2.25
3	Bag Drop	2%	100	2.00
4	Locker Room	2%	50	1.00
5	Pro Shop	5%	72	3.60
6	Carts	2%	45	0.90
7	Range	9%	28	2.52
8	Starter	1%	0	0.00
9	Course	50%	57	28.50
10	Beverage Cart	2%	50	1.00
11	Halfway House	4%	60	2.40
12	Cart Return	1%	55	0.55
13	Locker Room	2%	63	1.26
14	Bar/Restaurant	15%	40	6.00
Step 1	Reservations	Description		
		Touch tone Telephone	V	
		Trained agent through call center		
		Booked directly by Pro Shop Staff?	V	
		Did phone ring less than 4 times?		
		Did agent get all players names?	V	
		Did agent get all players names?		
		Was email address of group "captain" obtained	V	
		Where the fees discussed?	<u> </u>	
		Where the amenities mentioned?		
		Where directions to the course provided?		
		Via Web site?		
		Was ability to book on home page in 3 clicks?	V	

Step 1 Slope 99% 70 63 Step 2 Strategy 20% 30 6 Step 3 Conditioning 20% 30 6 Step 4 Turf Texture 8% 110 0.8 Step 5 Ambience 8% 110 0.8 Step 6 Amenities 10% 30 3 Step 7 Demand Adjustment 90% 130 30 3 Recommended Value Based Green Fee Drime Time With Cart 5124.30 Step 7 Demand Adjustment 912-125 124.30 Step 1 Slope 100 100 113 124-155 124.50 Step 1 Slope 100 100 113 124-155 124.50 Step 1 Slope 100 100 113 124-155 124.50 Step 2 Sleet Slope Rating for Your Course from the Back Tees (Select Only One) 131-155 124-1		\$124.30	FAIR MARKET VALUE FOR GREEN FEE, BASED ON	Select	Course Type
Step 1 Slope 90% 70 63 Step 2 Strategy 20% 30 6 Step 3 Conditioning 20% 30 6 Step 4 Turf Texture 8% 10 0.8 Step 5 Anbience 8% 15 10 0.8 Step 6 Amerities 10% 30 3 3 3 3 3 6 Step 7 Demand Adjustment 10% 10% 30 3 3 3 3 14 15 Step 7 Demand Adjustment 10% 10% 10% 10% 10% 10% 10% 10% 10% 10%		ψ124.00	CUSTOMER EXPERIENCE DERIVED.		Municipal
Step 2 Strategy 20% 30 6 Step 3 Conditioning 20% 30 6 Step 4 Turf resture 8% 10 0.8 Step 5 Ambience 8% 115 11.6 Step 6 Amenities 10% 30 3 3 Step 6 Subtotal Green Fee Experience 90.4 Step 7 Demand Adjustment 138% 122.00 Recommended Value Based Green Fee Prime Time With Cart 118% 122.00 Variance Prime Time With Cart 118% 122.00 Step 1 - Slope 10 18 14 - 120 12 12 12 12 12 12 12 12 12 12 12 12 12	ASSEMBLY LINE	Description	Weight	Raw Score	Weighted Scor
Step 3 Conditioning 20% 30 6 Step 4 Turf Texture 8% 10 0.8 Step 5 Ambience 8% 145 11.6 Step 6 Amenities 10% 30 3 Subtotal Green Fee Experience 9.04 Step 7 Demand Adjustment 9.04 Recommended Value Based Green Fee Course Current Green Fee Prime Time With Cart 9.04 Step 1 Step 2 Step 1 Step 2 Step 3 Step 2 Step 3 St	Step 1	Slope	90%	70	63
Step 4 Turf Texture 8% 10 0.8 Step 5 Ambience 8% 145 11.6 Step 6 Amenities 10% 30 3 Subtotal Green Fee Experience 9.0.4 Step 7 Demand Adjustment 9.0.4 Recommended Value Based Green Fee Prime Time With Cart 9.120.00 Variance 9.120.00 Step 1 - Slope 1.5 sl	Step 2	Strategy	20%	30	6
Step 5 Ambience 8% 115 11.6 Step 6 Amenities 10% 30 3 Subtotal Green Fee Experience 99.4 Step 7 Demand Adjustment 99.4 Recommended Value Based Green Fee 5124.30 Variance 95.124.30 Step 1 - Slope 10 Under 113 114 - 120 121-125 122-135 Select Slope Rating for Your Course from the Back Tees (Select Only One) 131-155 136 - 140 141-145 Over 145 Step 2 - Strategy 94 Vast majority of holes are straight, course is flat, few trees, bunkers, dunes, water hazards and options to play hole are well defined providing few options. No requirement to position shots. No insk/reward options whosts. No insk/reward options whosts. No insk/reward options from thoughout the course. One or two risk/reward options. No requirement to position shots. No insk/reward options from thoughout the course. One or two risk/reward options. No requirement to position shots. No insk/reward options to play hole are well defined providing few options. No requirement to position shots. No insk/reward options from thoughout the course. One or two risk/reward options on insk/reward options on shots. No resident of the course of the	Step 3	Conditioning	20%	30	6
Step 6 Subtotal Green Fee Experience Step 7 Demand Adjustment Recommended Value Based Green Fee Course' Current Green Fee Prime Time With Cart Step 1 - Slope Under 113 114 - 120 121-125 Select Slope Rating for Your Course from the Bast Tees (Select Only One) Step 2 - Strategy Vast majority of holes are straight, course is flat, few trees, bunkers, dunes, water hazards and options to play hole are ewell defined providing few options. No requirement to position shots. No risk/reward options. Afew dog legs with modest bunkering and trees, some rolling terrain, green complexes are uniform throughout the course. One or two risk/reward options. Afew dog legs with modest bunkering and trees, some rolling terrain, green complexes are uniform throughout the course. One or two risk/reward options. Afew dog legs with modest bunkering and trees, some rolling terrain, green complexes are uniform throughout the course. One or two risk/reward options. Conc third of golf holes provide a unique golf experience requiring thought to successfully not be a start of the divided risk/reward options. The putting greens are historic (Raynor, Ross, Tillinghast) where ball position on the green be and the second shot has as significant impact on the ability to score well. The putting greens are historic (Raynor, Ross, Tillinghast) where ball position on the green be and the second shot has as significant impact on the ability to score well. The putting greens are historic (Raynor, Ross, Tillinghast) where ball position on the green bear as a significant element of flying the course. The putting greens are historic (Raynor, Ross, Tillinghast) where ball position on the green bear and sholes have varying length, i.e., par 3s of 120, 150, 160, and 210 yards.	Step 4	Turf Texture	8%	10	0.8
Step 7 Demand Adjustment Recommended Value Based Green Fee Course' Current Green Fee Prime Time With Cart Step 1 - Slope Under 113 Under 113 Under 113 Under 113 Select Slope Rating for Your Course from the Back Tees (Select Only One) Step 2 - Strategy Step 3 - Strategy Step 2 - Strategy Step 3 - Strategy Step 4 - Strategy Step 2 - Strategy Step 3 - Strategy Step 4 - Strategy Step 5 - Strategy Step 6 - Strategy Step 6 - Strategy Step 6 - Strategy Step 7 - Strategy Step 8 - Strategy Step 9 - Strategy Step 1 - Stope Rating for Your Course from the Back 133% 134 - 1-20 121-125 1	Step 5	Ambience	8%	145	11.6
Step 7 Demand Adjustment 138% 1324.30 13124.3	Step 6	Amenities	10%	30	3
Recommended Value Based Green Fee Course' Current Green Fee Prime Time With Cart Standard Variance Step 1- Slope Under 113 114 - 120 121-125 Select Slope Rating for Your Course from the Back Tees (Select Only One) Step 2- Strategy Vast majority of holes are straight, course is flat, few trees, bunkers, dunes, water hazards and options to play hole are well defined providing few options. No requirement to position shots. No risk/reward options. A few dog legs with modest bunkering and trees, some rolling terrain, green complexes are uniform throughout the course. One or two risk/reward options The architecture of a golf course varies greatly. Some are merely "hit it and find it" that don't offer much challenge on flat piece of ground with few trees and bunkers. Others are brilliantly crafted in which the golfers walks through a canopy of nature with many alternatives on how to play a hole. It is hard to describe but you know a great course when you play it. The part 3-4 and 5 holes have varying length, i.e., part 3s of 120, 150, 180, and 210 yards. Corporates the mounts of the part of the great of the gr		Subtotal Green Fee Experience	\longrightarrow	90	.4
Step 1- Slope Under 113 114 - 120 121-125 Select Slope Rating for Your Course from the Back Tees (Select Only One) Step 2- Strategy Step 2- Strategy Step 2- Strategy Vast majority of holes are straight, course is flat, few trees, bunkers, dunes, water hazards and options to play hole are well defined providing few options. No requirement to position shots. No risk/reward options The architecture of a golf course varies greatly. Some are merely "hit it and find it" that do't dort offer much challenge on flat piece of ground with few trees and bunkers. Others are brilliantly carted in which the golfers walks through a canopy of nature with many alternatives on how to play a hole. It is hard to describe but you know a great course when you play it. The para 3-4 and 5 holes have varying length, i.e., para 3-5 of 120, 150, 180, and 210 yards. The para 3-4 and 5 holes have varying length, i.e., para 3-5 of 120, 150, 180, and 210 yards.	Step 7	Demand Adjustment	\longrightarrow	138	3%
Step 1 - Slope Under 113 114 - 120 121-125 Select Slope Rating for Your Course from the Back Tees (Select Only One) Step 2 - Strategy Step 2 - Strategy Step 2 - Strategy Step 3 - Strategy The architecture of a golf course varies greatly. Some are merely "hit it and find it" that don't offer much challenge on flat piece of ground with few trees and bunkers. Others are brilliantly crafted in which the golfers walks through a canopy of nature with many alternatives on how to play a hole. It is hard to describe but you know a great course when you play it. The putting greens are historic (Raynor, Ross, Tillinghast) where ball position on the green becomes a significant lement of playing the course. The putting greens are historic (Raynor, Ross, Tillinghast) where ball position on the green becomes a significant lement of playing the course. The part 3 - 4 and 5 holes have varying length, i.e., par 3s of 120, 150, 180, and 210 yards. The part separation that place for the fainces of tables for the fainces of the fainces		Recommended Value Based Green Fee		\$124	1.30
Step 1- Slope Under 113		Course' Current Green Fee	Prime Time With Cart	\$120).00
Select Slope Rating for Your Course from the Back Tees (Select Only One) Step 2- Strategy Step 2- Strategy Step 2- Strategy Vast majority of holes are straight, course is flat, few trees, bunkers, dunes, water hazards and options to play hole are well defined providing few options. No requirement to position shots. No risk/reward options. No risk/reward options. No risk/reward options. No risk/reward options offer much challenge on flat piece of ground with few trees and bunkers. Others are brilliantly crafted in which the golfers walks through a canopy of nature with many alternatives on how to play a hole. It is hard to describe but you know a great course when you play it. Uncertified in which the golfers walks through a canopy of nature with many alternatives on how to play a hole. It is hard to describe but you know a great course when you play it. Uncertified in which the golfers walks through a canopy of nature with many alternatives on how to play a hole. It is hard to describe but you know a great course when you play it. The part of golf holes provide a challenging experience where placement of the drive and the second shot has a significant impact on the ability to score well. The part of golf holes provide a challenging experience where ball position on the green becomes a significant element of playing the course. The part of golf holes have varying length, i.e., par 3s of 120, 150, 180, and 210 yards.		Variance		\$4.	30
Select Slope Rating for Your Course from the Back Tees (Select Only One) Step 2- Strategy Step 2- Strategy Vast majority of holes are straight, course is flat, few trees, bunkers, dunes, water hazards and options to play hole are well defined providing few options. No requirement to position shots. No risk/reward options. A few dog legs with modest bunkering and trees, some rolling terrain, green complexes are uniform throughout the course. One or two risk/reward options Terrain, bunkers, water hazards, trees, and green complexes provide typical golf experience. One third of golf holes provide a unique golf experience requiring thought to successfully navigate risk/reward Up to two-thirds of golf holes provide a challenging experience where placement of the drive and the second shot has a significant impact on the ability to score well. The part 3-4 and 5 holes have varying length, i.e., par 3s of 120, 150, 180, and 210 yards. Course may have displayed the solutions the salaryer, streams cross in the		Step 1 - Slope	Description		
Vast majority of holes are straight, course is flat, few trees, bunkers, dunes, water hazards and options to play hole are well defined providing few options. No requirement to position shots. No risk/reward options. A few dog legs with modest bunkering and trees, some rolling terrain, green complexes are uniform throughout the course. One or two risk/reward options Terrain, bunkers, water hazards, trees, and green complexes provide typical golf experience. One third of golf holes provide a unique golf experience requiring thought to successfully navigate risk/reward Up to two-thirds of golf holes provide a challenging experience where placement of the drive and the second shot has a significant impact on the ability to score well. The part and to describe but you know a great course when you play it. The part and options to play hole are well defined providing few options. No requirement to position shots. No risk/reward options. A few dog legs with modest bunkering and trees, some rolling terrain, green complexes are uniform throughout the course. One or two risk/reward options. Terrain, bunkers, water hazards, trees, and green complexes provide typical golf experience. One third of golf holes provide a unique golf experience requiring thought to successfully navigate risk/reward Up to two-thirds of golf holes provide a challenging experience where placement of the drive and the second shot has a significant impact on the ability to score well. The putting greens are historic (Raynor, Ross, Tillinghast) where ball position on the green becomes a significant element of playing the course. The part 3-4 and 5 holes have varying length, i.e., par 3s of 120, 150, 180, and 210 yards.		Tees (Select Only One)	131-135 136 - 140 141-145	V	
and options to play hole are well defined providing few options. No requirement to position shots. No risk/reward options. A few dog legs with modest bunkering and trees, some rolling terrain, green complexes are uniform throughout the course. One or two risk/reward options Terrain, bunkers, water hazards, trees, and green complexes provide typical golf experience. One third of golf holes provide a unique golf experience requiring thought to successfully reafted in which the golfers walks through a canopy of nature with many alternatives on how to play a hole. It is hard to describe but you know a great course when you play it. The putting greens are historic (Raynor, Ross, Tillinghast) where ball position on the green becomes a significant element of playing the course. The par3 -4 and 5 holes have varying length, i.e., par 3s of 120, 150, 180, and 210 yards. Course may have dual fairways, bunkering that pinches the fairway streams crossing the		Step 2- Strategy	The state of the s		
fairway and/or the green, narrow green openings, green side bunkers of varying depth and heavily contoured putting surfaces.		Some are merely "hit it and find it" that don't offer much challenge on flat piece of ground with few trees and bunkers. Others are brilliantly crafted in which the golfers walks through a canopy of nature with many alternatives on how to play a hole. It is hard to describe but you know a great course when you play it.	and options to play hole are well defined providing few options. No requirement to position shots. No risk/reward options. A few dog legs with modest bunkering and trees, some rolling terrain, green complexes are uniform throughout the course. One or two risk/reward options Terrain, bunkers, water hazards, trees, and green complexes provide typical golf experience. One third of golf holes provide a unique golf experience requiring thought to successfully navigate risk/reward Up to two-thirds of golf holes provide a challenging experience where placement of the drive and the second shot has a significant impact on the ability to score well. The putting greens are historic (Raynor, Ross, Tillinghast) where ball position on the green becomes a significant element of playing the course. The par 3-4 and 5 holes have varying length, i.e., par 3s of 120, 150, 180, and 210 yards. Course may have dual fairways, bunkering that pinches the fairway, streams crossing the fairway and/or the green, narrow green openings, green side bunkers of varying depth and		














©2015, Golf Convergence, Inc.



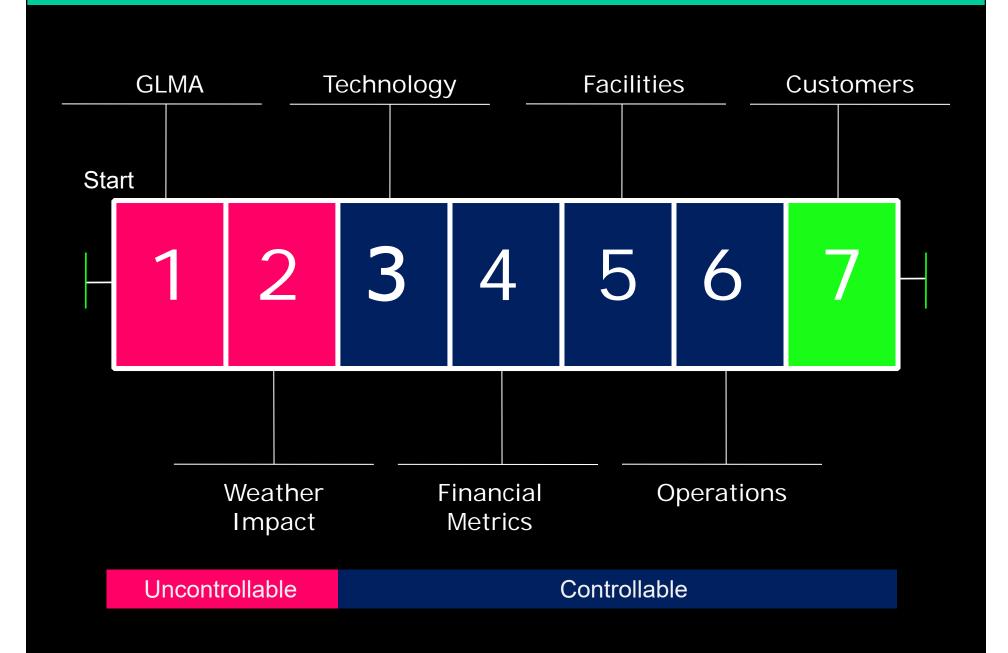






©2015, Golf Convergence, Inc.





Frequency does not equal loyalty and "firing" your worst customers is a good thing









Experience = Net Income + Capital Invt.

The Question That Measures Loyalty

Based on your playing experience over the last 24 months, how likely is it that you would recommend the following courses to a friend, colleague, or family member. (Rate your likelihood to recommend on a scale of 0 to 10 with "10" being "Extremely Likely" and "0" being "Not At All Likely." If you did not play a course please indicate by checking "N/A.")

The Calculation (Fred Reichheld)

Why We Play	Not and Fringe	Casual	Hooked and Nuts	Average
Time outdoors	43	54	63	53
Social aspect	33	46	53	44
The exercise	32	44	48	41
Ball striking	23	40	59	41
The challenge	18	36	66	40
The courses	20	28	52	33
Stress relief	19	36	43	33
Mental game	10	23	39	24
Values of the Game	9	23	39	24
The competition	6	13	34	18
Keeping score	6	10	35	17
History & Traditions	6	9	27	14
Practicing	5	9	26	13

Here Is What We Are Going To Achieve Today:

Provide You the Winning Playbook for Golf Courses

Golf Charting Know Your Confirming Assembling Executive Your Future Philosophy Personal the Right the Path to Management Success Strengths Team for 2016 System

DID YOU KNOW

Does the Process Work



Your Take – Aways

Lesson #1 - You are working too hard on the wrong things that make little difference: WHY.

Lesson #2 - There are six key measurements that accurately forecast the potential of your facility: MOSIAC, Income, Age, Ethnicity, Golfers Per 18, Slope.

Lesson #3 – 10 Year Playable Day Reports and 11 Month Forecasts. Weather Trends

Lesson #4 - The template website you have created and your current use of technology have little value. Become transaction vs. information oriented

Lesson #5 - Do you know the financial results of your competitors? Benchmark

Lesson #6 - Avoiding the Death Spiral? Invest and budget capital reserves

Lesson #7 – Shattering "illusory superiority" thinking that their customers are loyal when they are not. Secret Shop and Survey

Lesson #8 - Stealing customers from your competitors and from third party tee time providers is easy. Create SKU that identifies third party times sold

Does the Process Work?

Participant Response

"Participating in the Clemson Study with Golf Convergence was one of the best moves we made in 2013. Our company strives to be on the cutting edge, and we do many creative and unique things.

However, going through the steps outlined by Jim Keegan's "The Business of Golf: What Are You Thinking" was an eye-opening experience for us.

We found many basic areas where we had substantial room for improvement, and came away from the process with a better understanding of our overall business. We have tweaked our business plan in a way that has already resulted in revenue improvement, and I am excited about our ability to continue to make positive changes based on what we learned."



Del Ratcliffe, PGA
Ratcliffe Golf Services, Inc.
President
800 Radio Road
Charlotte, NC 28216
(704) 236-3921 (cell)
(866) 552-9988 (fax)
dratcliffe@earthlink.net

Does the Process Work?

Participant Response

"As a golf course operator for over thirty years, I was surprised at how much useful information I gleaned from my participation. If you want evaluate the way you are doing business, and compare it to others across the country, this is the class for you. Jim Keegan and Golf Convergence are experts in golf operations and you will find the process enlightening and invaluable."



James E. Roschek
President & CEO
Municipal Golf Association San Antonio

Brackenridge Golf Course 2315 Avenue B. San Antonio, Texas 78215

jim@satxgolf.com - Email (210) 853-2261 Office (210) 268-5110 Cell

Does the Process Work?

Participant Response

June 2014 saw us increase our sales just in Greens and cart fees by \$40,000 with an increased ADR of \$3.00.

We have put into effect almost all of your recommendations. And it is working! Here are the things we have done. And I am putting these in order of importance.....

- 1. Hired a high-quality golf course superintendent who is a fit for our culture. He has totally transformed the quality of our golf courses to rival any course in Northern Michigan.
- 2. Using yield-managed tee times through Golfswitch.
- 3. Maintaining closer contact with our email database. We are sending more information out (once per week).
- 4. More of a golf focus on our website and easier to find where to book tee times
- 5. Purchase of new golf accessories such as tee signs, garbage cans, water coolers, ball washers. Also revamped our driving range with all new products. AND USING WHITE RANGE BALLS!!!!
- 6. New wooden flagsticks and bunker rakes.
- 7. New rough unit and greens roller and bench grinder and reel grinder.
- 8. Added amenities to golf carts (hand towels, bag tags, tees) and put a scorecard and pencil with an eraser on each cart. Jim I brag to everyone how you brought life back to our golf operation.

I even had Chris and Jim MacInnes say "Thanks for reviving our golf product". It was forgotten for several years. Bringing you into the picture MADE THE DIFFERENCE!! Cause nobody would listen to me!!



Brad Dean | Director of Golf p: 231.378.2000 x4001 f: 231.378.4757

e: braddean@crystalmountain.com

Crystal Mountain 12500 Crystal Mountain Drive Thompsonville, MI 49683-9742 www.crystalmountain.com

Here Is What We Are Going To Achieve Today:

Provide You the Winning Playbook for Golf Courses

Golf Charting Know Your Confirming Assembling Executive Your Future Philosophy Personal the Right the Path to Management Strengths Team Success for 2016 System

So, what does it all mean?



F A D

Focus

A

Focus Action

Focus Action Decision

$W_{hat's}\,I_{mportant}\,N_{ow}$



2 1 3



Complimentary Resources

Daily - I publish trends and news daily (golfconvergence) via Facebook, Twitter, and Linked.

Frequently, I post the best management practices I observe on Instagram (jjkeegan)

A weekly blog, a monthly newsletter and I conduct quarterly Webinars regarding the most current developments impacting golf courses for members (jjkeegan.com).

Three times a year, I lead golf course through a 9-week course in creating a strategic plan, determining the tactical resources required and the appropriate policies and procedures to ensure financial success at their facility.

Biennially, I publish an updated version of the award-winning, "Business of Golf"

Got Any



Thank you For Sharing in the Results from the Clemson Ph.D. Study A Winning Playbook for Golf CONVERGENCE J. J. Keegan, Managing Principal 4215 Morningstar Drive Castle Rock, CO 80108 t 303-283-8880

c 303-596-4015 jkeegan@golfconvergence.com